# **GOVERNMENT COLLEGE KATTAPPANA**

Kattappana P. O., Idukki, Kerala – 685508 Ph: +91 4868 272347; e-mail: gckattappana@gmail.com www.gckattappana.ac.in

(Affiliated to Mahatma Gandhi University, Kottayam)



# STUDENT FEEDBACK REPORT

**INTERNAL QUALITY ASSURANCE CELL** 

2017-18

# INTRODUCTION

Student feedback is an integral part of the improvement of the teaching learning process in an educational institution. The Internal Quality Assurance Cell of Government College Kattappana conducts student feedback with a view to incorporating the opinions and suggestions of students regarding the facilities, administration and teaching-learning process in the quality improvement strategies of the college.

In the year 2017-18, the feedback process was conducted using the online system developed by the Internal Quality Assurance Cell hosted at the college website gckattappana.ac.in

The feedback process is intended to collect the responses on the academic and administrative functioning of the college, the infrastructure and facilities, programmes of study and the performance of teachers.

The feedback is divided into three parts consisting of objective questions. The first part consists of questions regarding the overall functioning of the college such as the academic atmosphere, administrative services, classroom facilities, infrastructure etc.

The second part is an evaluation of the programme of study and the departments. Questions are framed to evaluate the value of the programme of study in preparing the student for employment and higher studies, the curricula, the teacher student relationship etc.

The third part is teacher evaluation. It is designed to evaluate parameters such as knowledge base of the teacher, communication skills, mentoring and helping mentality, regularity and punctuality etc. In addition, the students are provided with an opportunity to express their general suggestions and opinions in a descriptive manner.

Feedback on each faculty member is confidentially communicated to the corresponding person. A summary of evaluation about the college and departments are included in this report.

# **METHODOLOGY**

#### **QUESTIONS**

The questions were arranged into three sections, evaluation of the college, evaluation of the departments and programmes and teacher evaluation.

#### PART A – EVALUATION OF THE COLLEGE

- 1. Rate the academic atmosphere of the college.
  - Excellent
  - Very Good
  - Good
  - Satisfactory
  - Unsatisfactory
- 2. Rate the facilities available in the classrooms.
  - Excellent
  - Very Good
  - Good
  - Satisfactory
  - Unsatisfactory
- 3. Rate the general infrastructure and facilities of the college (such as auditorium, restrooms, canteen etc).
  - Excellent
  - Very Good
  - Good
  - Satisfactory
  - Unsatisfactory
- 4. Rate the services rendered by the college administrative office (related to admission, issue of documents, fee collection, examination, scholarships etc.).
  - Excellent
  - Very Good
  - Good
  - Satisfactory

- Unsatisfactory
- 5. Rate the library facilities of the college.
  - Excellent
  - Very Good
  - Good
  - Satisfactory
  - Unsatisfactory
- 6. Rate the laboratory facilities of the college.
  - Excellent
  - Very Good
  - Good
  - Satisfactory
  - Unsatisfactory
- 7. Rate the computer lab and internet access facilities of the college.
  - Excellent
  - Very Good
  - Good
  - Satisfactory
  - Unsatisfactory
- 8. Rate the sports facilities of the college (play ground, health club etc.).
  - Excellent
  - Very Good
  - Good
  - Satisfactory
  - Unsatisfactory
- 9. Rate the placement cell and career guidance programmes of the college.
  - Excellent
  - Very Good
  - Good
  - Satisfactory
  - Unsatisfactory

- 10. To what extent does the college encourage and offer opportunities to pursue your extra-curricular talents and skills? To a great extent To a good extent Somewhat A little Not at all 11. Rate the grievance redress mechanism and student counselling facilities of the college. Excellent Very Good GoodSatisfactory Unsatisfactory
- 12. Rate the social atmosphere of the college.
  - Excellent
  - Very Good
  - Good
  - Satisfactory
  - Unsatisfactory
- 13. Rate the teacher-student relationship of the college.
  - Excellent
  - Very Good
  - Good
  - Satisfactory
  - Unsatisfactory
- 14. To what extent does the college contribute to your personal growth and assist you in attaining life skills?
  - To a great extent
  - To a good extent
  - Somewhat
  - A little
  - Not at all

- 15. Rate the extension activities organised by the college, departments, various clubs and organisations
  - Excellent
  - Very Good
  - Good
  - Satisfactory
  - Unsatisfactory
- 16. Does the college extend support and help for the poor and marginalised students?
  - To a great extent
  - To a good extent
  - Somewhat
  - A little
  - Not at all

#### PART B - EVALUATION OF THE DEPARTMENTS

- 1. Rate the curriculum and syllabi of the programme.
  - Challenging
  - More than Adequate
  - Adequate
  - Inadequate
  - Poor
- 2. To what extent does the programme contribute to the enhancement of your knowledge and skills?
  - To a great extent
  - To a good extent
  - Somewhat
  - A little
  - Not at all
- 3. To what extent is the programme beneficial in your preparation for higher studies?
  - To a great extent

- To a good extent
- Somewhat
- A little
- Not at all
- 4. To what extent does the programme contribute to the developement of your employability skills?
  - To a great extent
  - To a good extent
  - Somewhat
  - A little
  - Not at all
- 5. Rate the applicability and practical value of the programme.
  - Excellent
  - Very Good
  - Good
  - Satisfactory
  - Unsatisfactory
- 6. Rate the teacher-student relationship of the department.
  - Excellent
  - Very Good
  - Good
  - Satisfactory
  - Unsatisfactory
- 7. Rate the internal evaluation process of the programme.
  - Very fair
  - Fair
  - Somewhat fair
  - Somewhat unfair
  - Unfair
- 8. To what extent does the department help you in meeting your academic needs?
  - To a great extent

- To a good extent
- Somewhat
- A little
- Not at all
- 9. To what extent does the department encourage the participation of students in co-curricular and extra-curricular activities?
  - To a great extent
  - To a good extent
  - Somewhat
  - A little
  - Not at all
- 10. Does the department initiate innovative practices in the transaction of the curriculum?
  - To a great extent
  - To a good extent
  - Somewhat
  - A little
  - Not at all
- 11. To what extent would you like to keep in touch with the department in future?
  - To a great extent
  - To a good extent
  - Somewhat
  - A little
  - Not at all
- 12. What do you plan to do after the completion of the programme?
  - Higher Studies
  - Employment
  - Professional Courses
  - Self employment
  - Other

#### PART C – TEACHER EVALUATION

1. Rate the knowledge of the teacher in the subject concerened. Excellent Very Good Good Satisfactory Unsatisfactory 2. Rate the relevance and appropriateness of lecture contents Excellent Very Good Good Satisfactory Unsatisfactory 3. To what extent does the teacher create interest in the subject by integrating current developments into the lectures and connecting the topics to life experiences? To a great extent To a good extent Somewhat A little Not at all 4. To what extent does the teacher stimulate critical thinking and encourage alternative points of view? To a great extent To a good extent Somewhat A little Not at all 5. The teacher encourages student inquiry/class discussion and responds to student questions. Always / Almost always

Never / Almost never

Occasionally

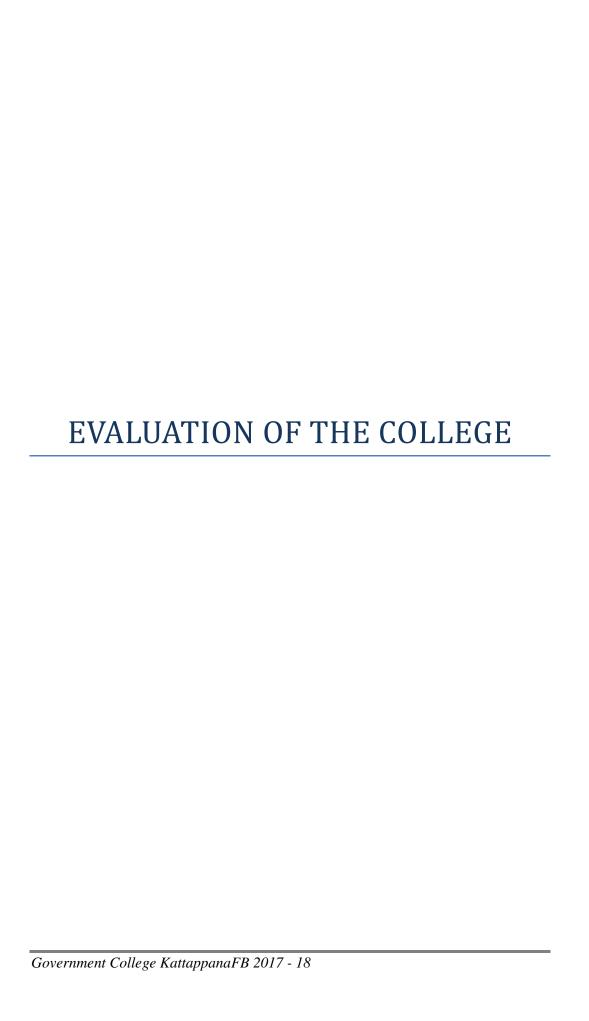
Often

Rarely

- 6. The teacher is regular in conducting classes and completes the syllabus in time.
  - Always / Almost always
  - Often
  - Occasionally
  - Rarely
  - Never / Almost never
- 7. The teacher is well-prepared for the class and presents materials in a well-organized manner.
  - Always / Almost always
  - Often
  - Occasionally
  - Rarely
  - Never / Almost never
- 8. Rate the communication skills of the teacher and his/her ability to express ideas clearly.
  - Excellent
  - Very Good
  - Good
  - Satisfactory
  - Unsatisfactory
- 9. Rate the appropriate and effective use of teaching techniques/methods including technology tools such as smart boards, LCD projector etc.
  - Excellent
  - Very Good
  - Good
  - Satisfactory
  - Unsatisfactory
- 10. The teacher provides notes/hand-outs/power points which are legible, appropriate and refers to additional source material and references when necessary.
  - Always / Almost always
  - Often
  - Occasionally

- Rarely
- Never / Almost never
- 11. The teacher deals fairly and impartially with students and treats students with respect.
  - Always / Almost always
  - Often
  - Occasionally
  - Rarely
  - Never / Almost never
- 12. To what extent does the teacher help students in facing emotional and learning challenges and in realizing their career goals?
  - To a great extent
  - To a good extent
  - Somewhat
  - A little
  - Not at all

Students were given opportunities to participate in the survey using the computer facilities available at the college. The survey was completely voluntary and anonymous. A total of 33 students participated in the survey.



### Results

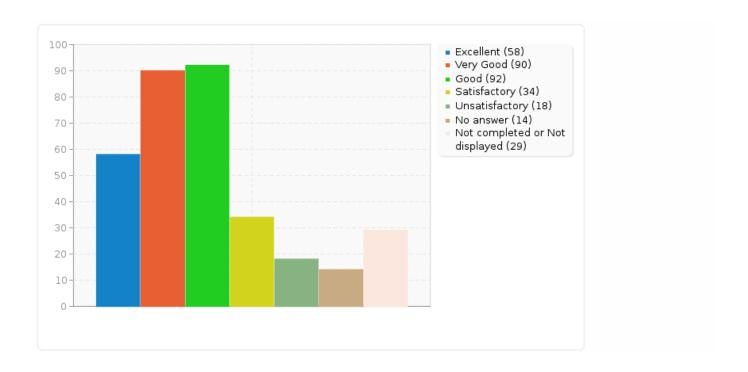
### Survey 619527

Number of records in this query:	335
Total records in survey:	335
Percentage of total:	100.00%

### Rate the academic atmosphere of the college.

Answer	Count	Percentage
Excellent (A1)	58	17.31%
Very Good (A2)	90	26.87%
Good (A3)	92	27.46%
Satisfactory (A4)	34	10.15%
Unsatisfactory (A5)	18	5.37%
No answer	14	4.18%
Not completed or Not displayed	29	8.66%

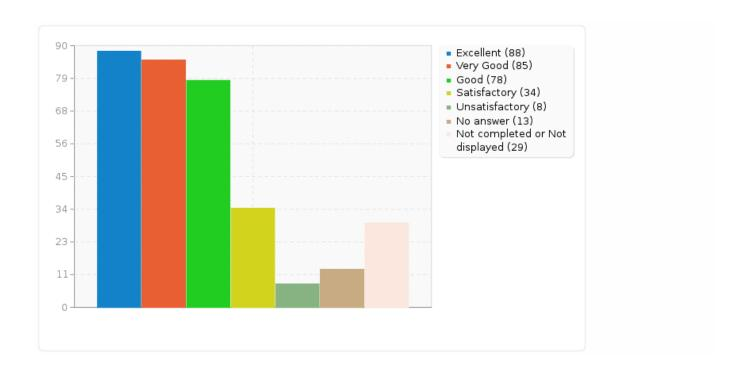
Rate the academic atmosphere of the college.



#### Rate the facilities available in the classrooms.

Answer	Count	Percentage
Excellent (A1)	88	26.27%
Very Good (A2)	85	25.37%
Good (A3)	78	23.28%
Satisfactory (A4)	34	10.15%
Unsatisfactory (A5)	8	2.39%
No answer	13	3.88%
Not completed or Not displayed	29	8.66%

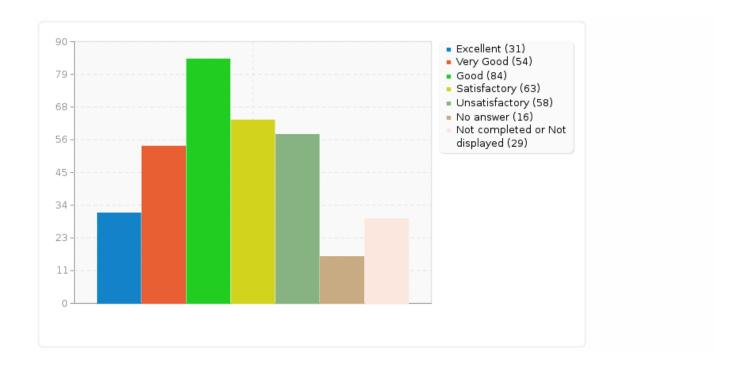
Rate the facilities available in the classrooms.



Rate the general infrastructure and facilities of the college (such as auditorium, restrooms, canteen etc).

Answer	Count	Percentage
Excellent (A1)	31	9.25%
Very Good (A2)	54	16.12%
Good (A3)	84	25.07%
Satisfactory (A4)	63	18.81%
Unsatisfactory (A5)	58	17.31%
No answer	16	4.78%
Not completed or Not displayed	29	8.66%

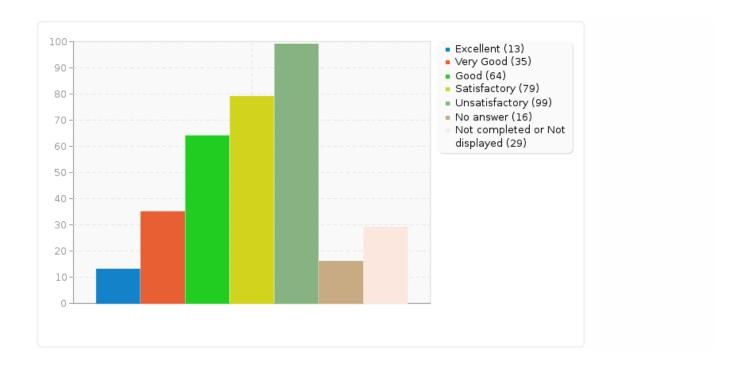
Rate the general infrastructure and facilities of the college (such as auditorium, restrooms, canteen etc).



Rate the services rendered by the college administrative office (related to admission, issue of documents, fee collection, examination, scholarships etc.).

Answer	Count	Percentage
Excellent (A1)	13	3.88%
Very Good (A2)	35	10.45%
Good (A3)	64	19.10%
Satisfactory (A4)	79	23.58%
Unsatisfactory (A5)	99	29.55%
No answer	16	4.78%
Not completed or Not displayed	29	8.66%

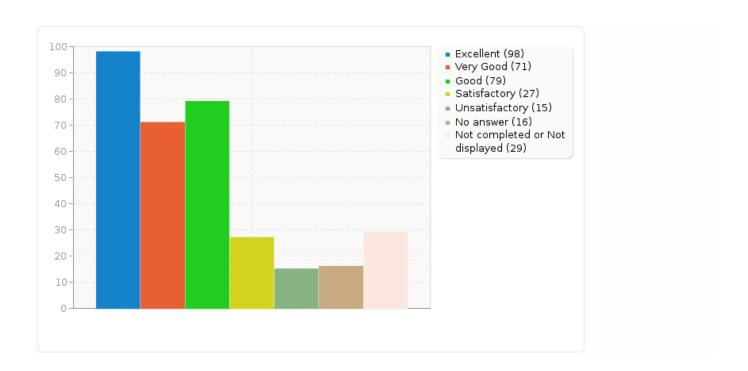
Rate the services rendered by the college administrative office (related to admission, issue of documents, fee collection, examination, scholarships etc.).



### Rate the library facilities of the college.

Answer	Count	Percentage
Excellent (A1)	98	29.25%
Very Good (A2)	71	21.19%
Good (A3)	79	23.58%
Satisfactory (A4)	27	8.06%
Unsatisfactory (A5)	15	4.48%
No answer	16	4.78%
Not completed or Not displayed	29	8.66%

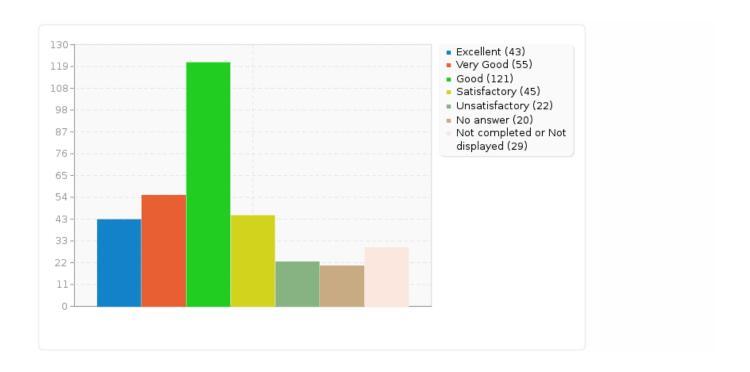
Rate the library facilities of the college.



### Rate the laboratory facilities of the college.

Answer	Count	Percentage
Excellent (A1)	43	12.84%
Very Good (A2)	55	16.42%
Good (A3)	121	36.12%
Satisfactory (A4)	45	13.43%
Unsatisfactory (A5)	22	6.57%
No answer	20	5.97%
Not completed or Not displayed	29	8.66%

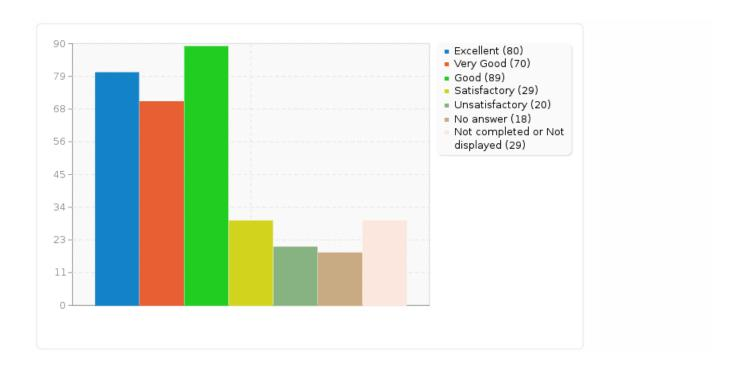
Rate the laboratory facilities of the college.



Rate the computer lab and internet access facilities of the college.

Answer	Count	Percentage
Excellent (A1)	80	23.88%
Very Good (A2)	70	20.90%
Good (A3)	89	26.57%
Satisfactory (A4)	29	8.66%
Unsatisfactory (A5)	20	5.97%
No answer	18	5.37%
Not completed or Not displayed	29	8.66%

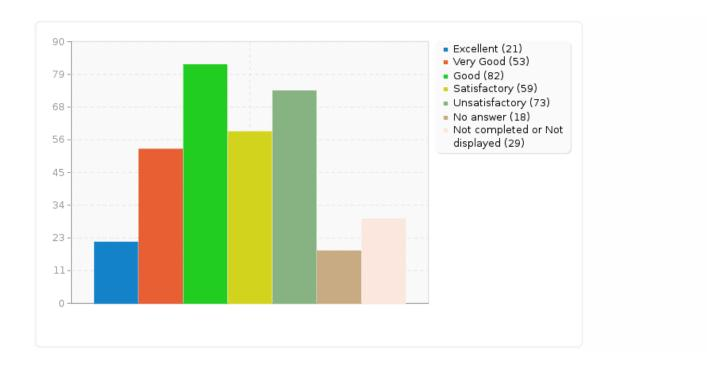
Rate the computer lab and internet access facilities of the college.



Rate the sports facilities of the college (play ground, health club etc.).

Answer	Count	Percentage
Excellent (A1)	21	6.27%
Very Good (A2)	53	15.82%
Good (A3)	82	24.48%
Satisfactory (A4)	59	17.61%
Unsatisfactory (A5)	73	21.79%
No answer	18	5.37%
Not completed or Not displayed	29	8.66%

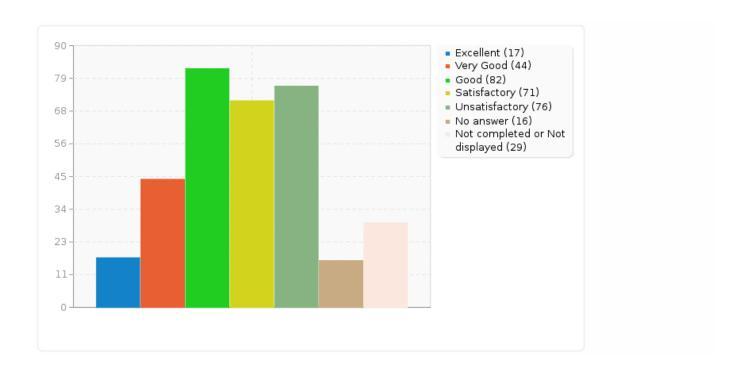
Rate the sports facilities of the college (play ground, health club etc.).



Rate the placement cell and career guidance programmes of the college.

Answer	Count	Percentage
Excellent (A1)	17	5.07%
Very Good (A2)	44	13.13%
Good (A3)	82	24.48%
Satisfactory (A4)	71	21.19%
Unsatisfactory (A5)	76	22.69%
No answer	16	4.78%
Not completed or Not displayed	29	8.66%

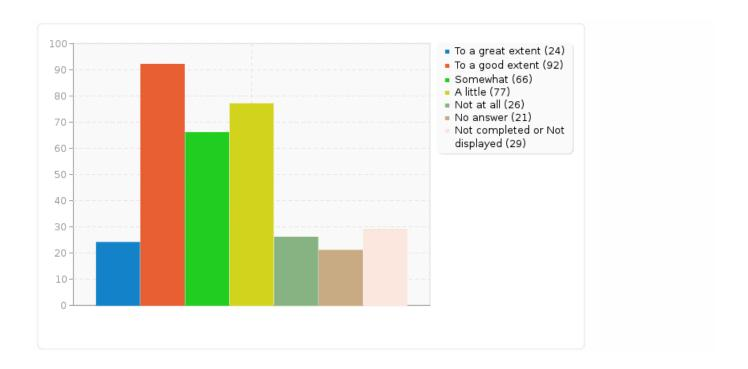
Rate the placement cell and career guidance programmes of the college.



To what extent does the college encourage and offer opportunities to pursue your extra-curricular talents and skills?

Answer	Count	Percentage
To a great extent (A1)	24	7.16%
To a good extent (A2)	92	27.46%
Somewhat (A3)	66	19.70%
A little (A4)	77	22.99%
Not at all (A5)	26	7.76%
No answer	21	6.27%
Not completed or Not displayed	29	8.66%

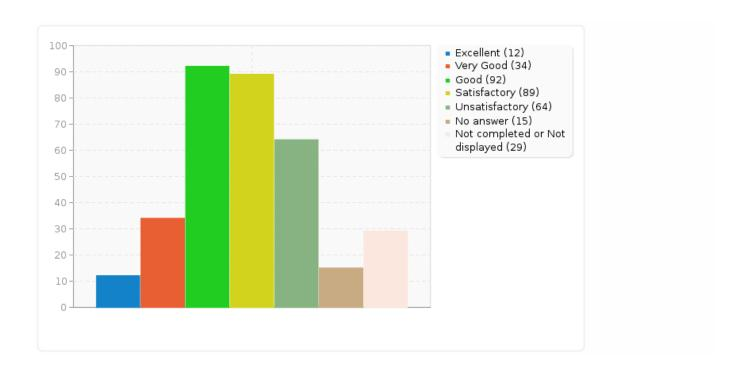
To what extent does the college encourage and offer opportunities to pursue your extra-curricular talents and skills?



Rate the grievance redress mechanism and student counselling facilities of the college.

Answer	Count	Percentage
Excellent (A1)	12	3.58%
Very Good (A2)	34	10.15%
Good (A3)	92	27.46%
Satisfactory (A4)	89	26.57%
Unsatisfactory (A5)	64	19.10%
No answer	15	4.48%
Not completed or Not displayed	29	8.66%

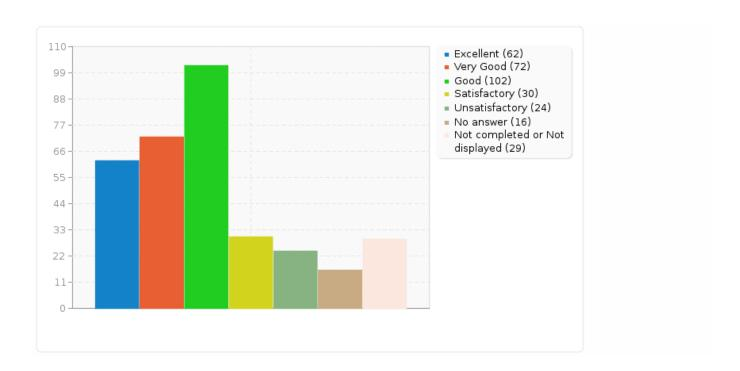
Rate the grievance redress mechanism and student counselling facilities of the college.



### Rate the social atmosphere of the college.

Answer	Count	Percentage
Excellent (A1)	62	18.51%
Very Good (A2)	72	21.49%
Good (A3)	102	30.45%
Satisfactory (A4)	30	8.96%
Unsatisfactory (A5)	24	7.16%
No answer	16	4.78%
Not completed or Not displayed	29	8.66%

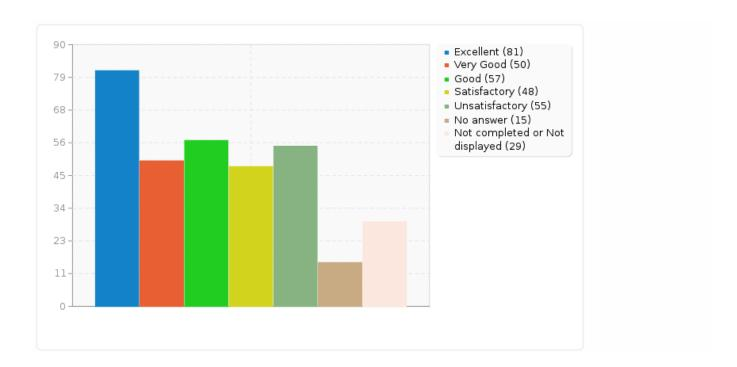
Rate the social atmosphere of the college.



### Rate the teacher-student relationship of the college.

Answer	Count	Percentage
Excellent (A1)	81	24.18%
Very Good (A2)	50	14.93%
Good (A3)	57	17.01%
Satisfactory (A4)	48	14.33%
Unsatisfactory (A5)	55	16.42%
No answer	15	4.48%
Not completed or Not displayed	29	8.66%

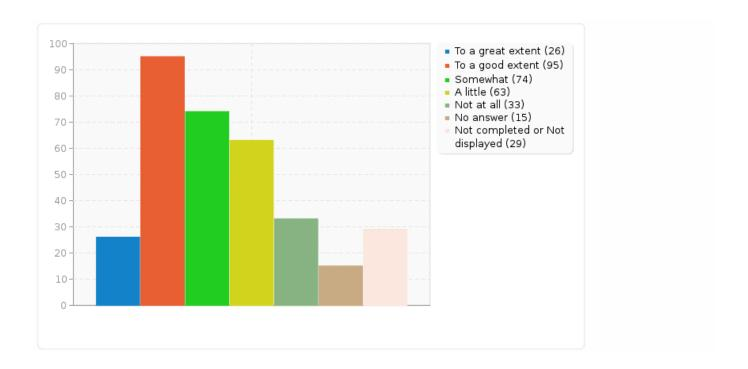
Rate the teacher-student relationship of the college.



To what extent does the college contribute to your personal growth and assist you in attaining life skills?

Answer	Count	Percentage
To a great extent (A1)	26	7.76%
To a good extent (A2)	95	28.36%
Somewhat (A3)	74	22.09%
A little (A4)	63	18.81%
Not at all (A5)	33	9.85%
No answer	15	4.48%
Not completed or Not displayed	29	8.66%

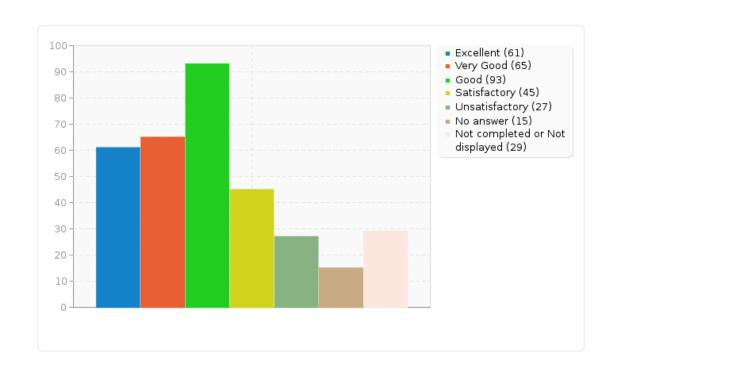
To what extent does the college contribute to your personal growth and assist you in attaining life skills?



Rate the extension activities organised by the college, departments, various clubs and organisations

Answer	Count	Percentage
Excellent (A1)	61	18.21%
Very Good (A2)	65	19.40%
Good (A3)	93	27.76%
Satisfactory (A4)	45	13.43%
Unsatisfactory (A5)	27	8.06%
No answer	15	4.48%
Not completed or Not displayed	29	8.66%

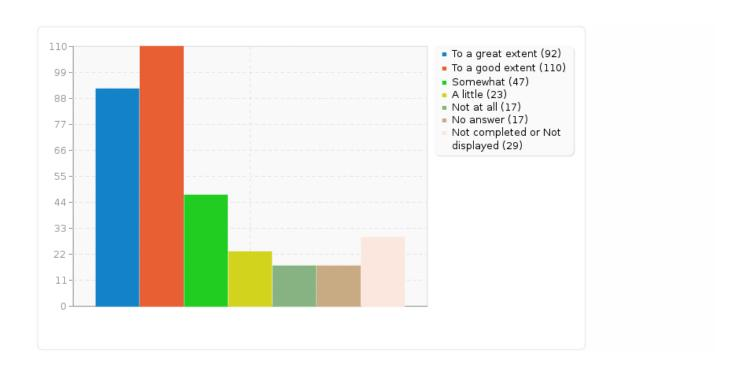
Rate the extension activities organised by the college, departments, various clubs and organisations




Does the college extend support and help for the poor and marginalised students?

Answer	Count	Percentage
To a great extent (A1)	92	27.46%
To a good extent (A2)	110	32.84%
Somewhat (A3)	47	14.03%
A little (A4)	23	6.87%
Not at all (A5)	17	5.07%
No answer	17	5.07%
Not completed or Not displayed	29	8 66%

Does the college extend support and help for the poor and marginalised students?





### Results

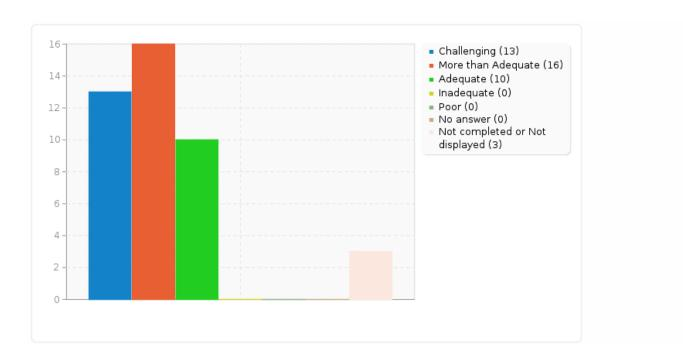
### Survey 619527

Number of records in this query:	42
Total records in survey:	335
Percentage of total:	12.54%

### Rate the curriculum and syllabi of the programme.

Answer	Count	Percentage
Challenging (A1)	13	30.95%
More than Adequate (A2)	16	38.10%
Adequate (A3)	10	23.81%
Inadequate (A4)	0	0.00%
Poor (A5)	0	0.00%
No answer	0	0.00%
Not completed or Not displayed	3	7.14%

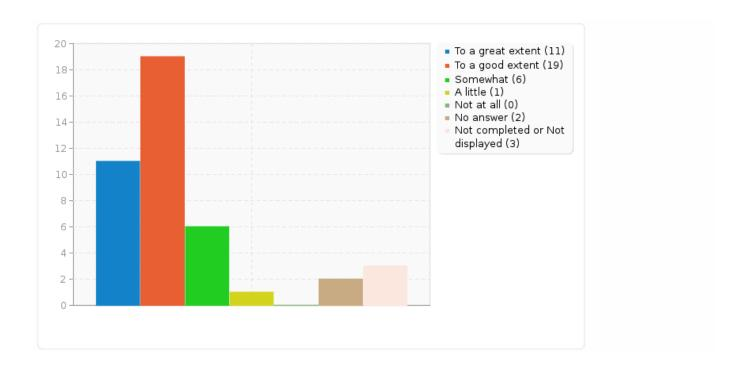
Rate the curriculum and syllabi of the programme.



To what extent does the programme contribute to the enhancement of your knowledge and skills?

Answer	Count	Percentage
To a great extent (A1)	11	26.19%
To a good extent (A2)	19	45.24%
Somewhat (A3)	6	14.29%
A little (A4)	1	2.38%
Not at all (A5)	0	0.00%
No answer	2	4.76%
Not completed or Not displayed	3	7.14%

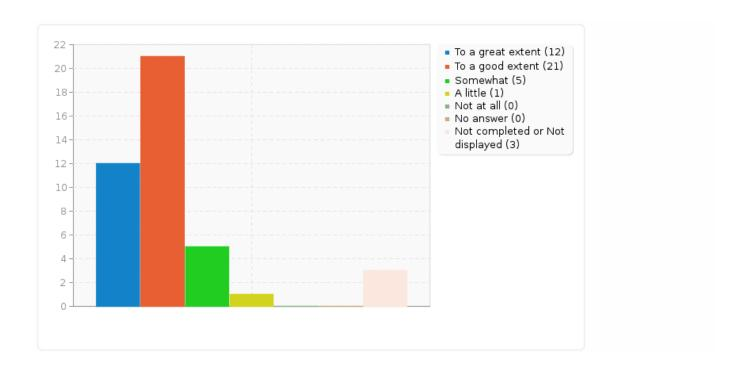
To what extent does the programme contribute to the enhancement of your knowledge and skills?



To what extent is the programme beneficial in your preparation for higher studies?

Answer	Count	Percentage
To a great extent (A1)	12	28.57%
To a good extent (A2)	21	50.00%
Somewhat (A3)	5	11.90%
A little (A4)	1	2.38%
Not at all (A5)	0	0.00%
No answer	0	0.00%
Not completed or Not displayed	3	7.14%

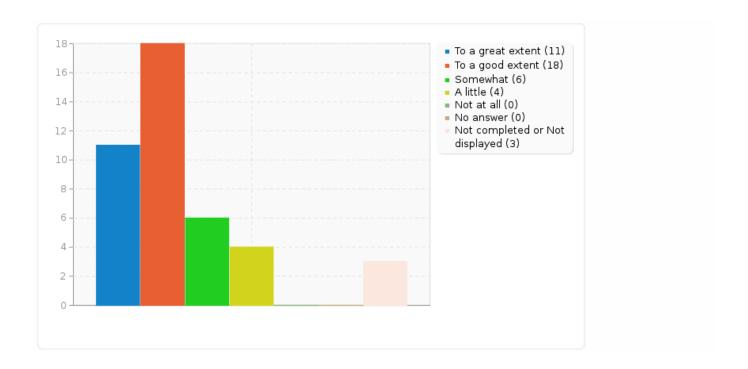
To what extent is the programme beneficial in your preparation for higher studies?



To what extent does the programme contribute to the developement of your employability skills?

Answer	Count	Percentage
To a great extent (A1)	11	26.19%
To a good extent (A2)	18	42.86%
Somewhat (A3)	6	14.29%
A little (A4)	4	9.52%
Not at all (A5)	0	0.00%
No answer	0	0.00%
Not completed or Not displayed	3	7.14%

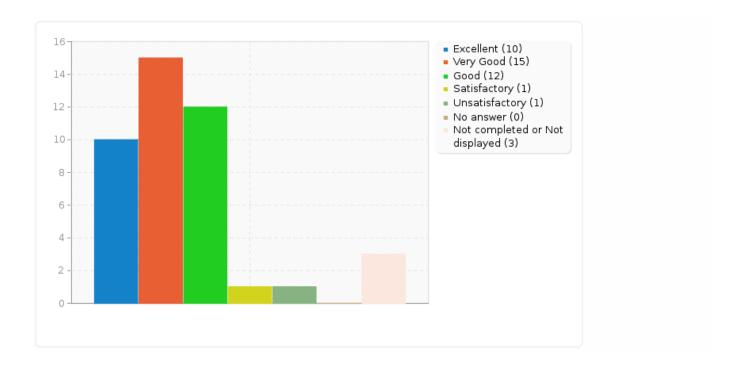
To what extent does the programme contribute to the developement of your employability skills?



Rate the applicability and practical value of the programme.

Answer	Count	Percentage
Excellent (A1)	10	23.81%
Very Good (A2)	15	35.71%
Good (A3)	12	28.57%
Satisfactory (A4)	1	2.38%
Unsatisfactory (A5)	1	2.38%
No answer	0	0.00%
Not completed or Not displayed	3	7.14%

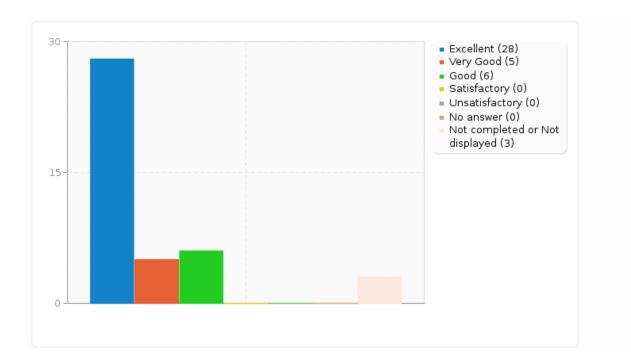
Rate the applicability and practical value of the programme.



### Rate the teacher-student relationship of the department.

Answer	Count	Percentage
Excellent (A1)	28	66.67%
Very Good (A2)	5	11.90%
Good (A3)	6	14.29%
Satisfactory (A4)	0	0.00%
Unsatisfactory (A5)	0	0.00%
No answer	0	0.00%
Not completed or Not displayed	3	7.14%

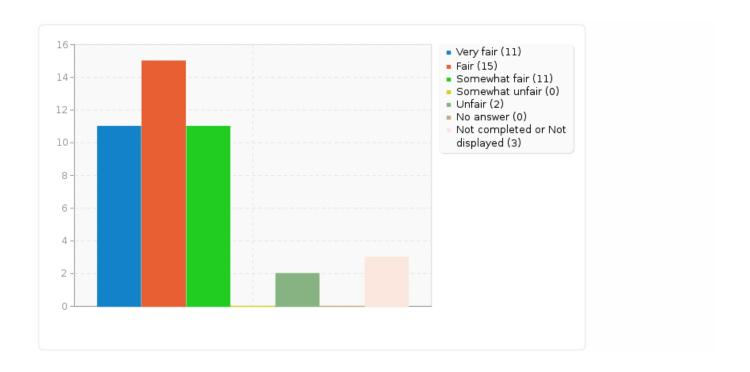
Rate the teacher-student relationship of the department.



### Rate the internal evaluation process of the programme.

Answer	Count	Percentage
Very fair (A1)	11	26.19%
Fair (A2)	15	35.71%
Somewhat fair (A3)	11	26.19%
Somewhat unfair (A4)	0	0.00%
Unfair (A5)	2	4.76%
No answer	0	0.00%
Not completed or Not displayed	3	7.14%

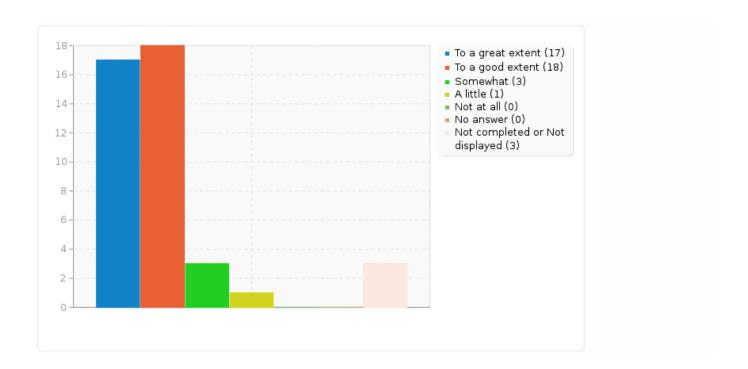
Rate the internal evaluation process of the programme.



To what extent does the department help you in meeting your academic needs?

Answer	Count	Percentage
To a great extent (A1)	17	40.48%
To a good extent (A2)	18	42.86%
Somewhat (A3)	3	7.14%
A little (A4)	1	2.38%
Not at all (A5)	0	0.00%
No answer	0	0.00%
Not completed or Not displayed	3	7.14%

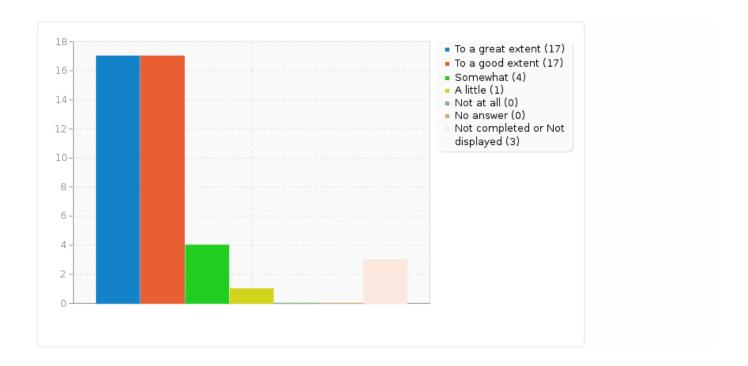
To what extent does the department help you in meeting your academic needs?



To what extent does the department encourge the participation of students in co-curricular and extracurricular activities?

Answer	Count	Percentage
To a great extent (A1)	17	40.48%
To a good extent (A2)	17	40.48%
Somewhat (A3)	4	9.52%
A little (A4)	1	2.38%
Not at all (A5)	0	0.00%
No answer	0	0.00%
Not completed or Not displayed	3	7.14%

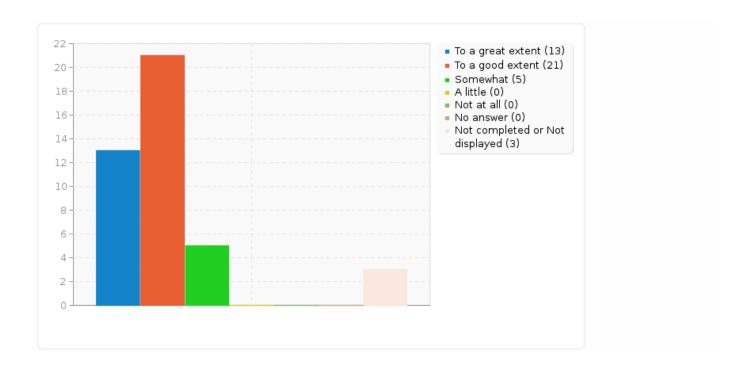
To what extent does the department encourge the participation of students in co-curricular and extracurricular activities?



Does the department initiate innovative practices in the transaction of the curriculum?

Answer	Count	Percentage
To a great extent (A1)	13	30.95%
To a good extent (A2)	21	50.00%
Somewhat (A3)	5	11.90%
A little (A4)	0	0.00%
Not at all (A5)	0	0.00%
No answer	0	0.00%
Not completed or Not displayed	3	7.14%

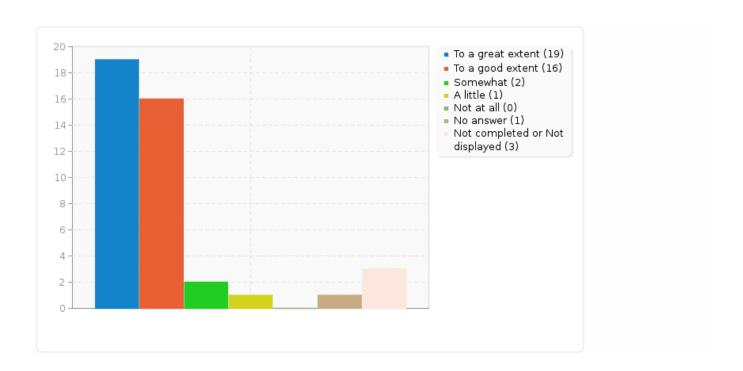
Does the department initiate innovative practices in the transaction of the curriculum?



To what extent would you like to keep in touch with the department in future?

Answer	Count	Percentage
To a great extent (A1)	19	45.24%
To a good extent (A2)	16	38.10%
Somewhat (A3)	2	4.76%
A little (A4)	1	2.38%
Not at all (A5)	0	0.00%
No answer	1	2.38%
Not completed or Not displayed	3	7.14%

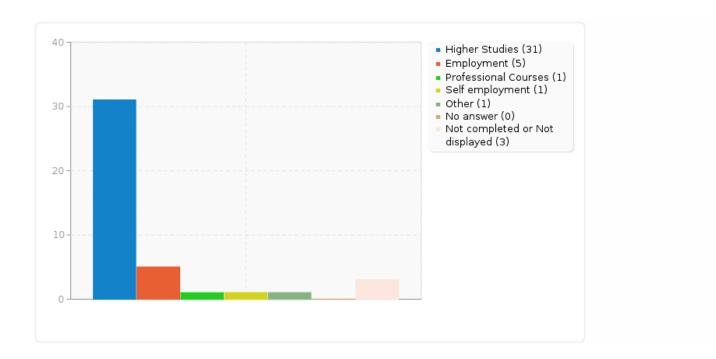
To what extent would you like to keep in touch with the department in future?



### What do you plan to do after the completion of the programme?

Answer	Count	Percentage
Higher Studies (A1)	31	73.81%
Employment (A2)	5	11.90%
Professional Courses (A4)	1	2.38%
Self employment (A3)	1	2.38%
Other (A5)	1	2.38%
No answer	0	0.00%
Not completed or Not displayed	3	7.14%

### What do you plan to do after the completion of the programme?



# B Com

#### Results

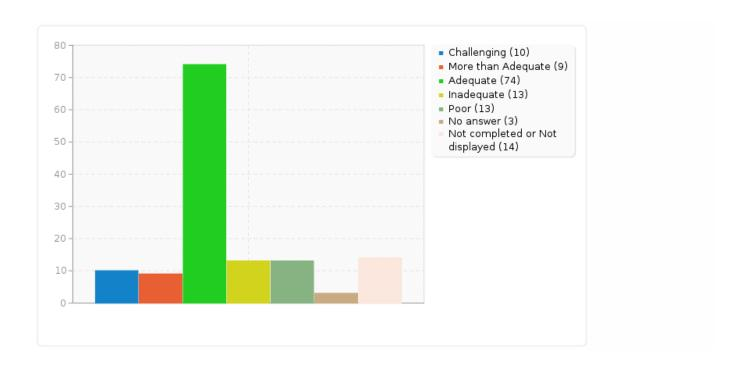
### Survey 619527

Number of records in this query:	136
Total records in survey:	335
Percentage of total:	40.60%

#### Rate the curriculum and syllabi of the programme.

Answer	Count	Percentage
Challenging (A1)	10	7.35%
More than Adequate (A2)	9	6.62%
Adequate (A3)	74	54.41%
Inadequate (A4)	13	9.56%
Poor (A5)	13	9.56%
No answer	3	2.21%
Not completed or Not displayed	14	10.29%

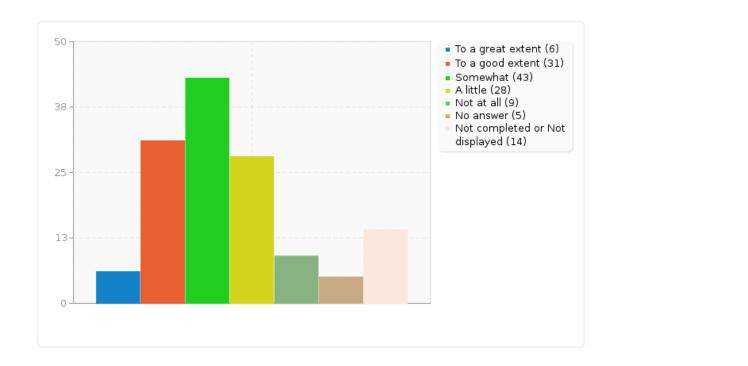
Rate the curriculum and syllabi of the programme.



To what extent does the programme contribute to the enhancement of your knowledge and skills?

Answer	Count	Percentage
To a great extent (A1)	6	4.41%
To a good extent (A2)	31	22.79%
Somewhat (A3)	43	31.62%
A little (A4)	28	20.59%
Not at all (A5)	9	6.62%
No answer	5	3.68%
Not completed or Not displayed	14	10.29%

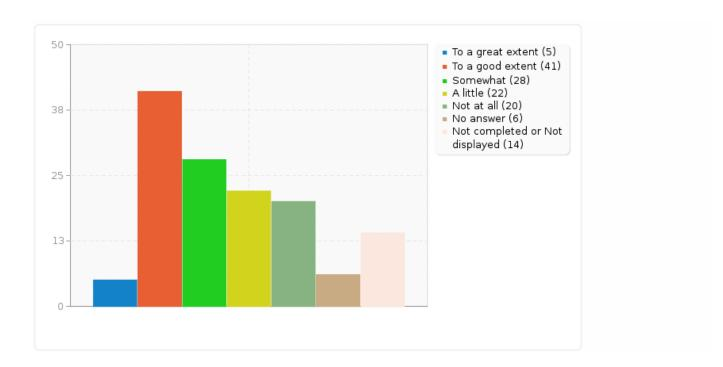
To what extent does the programme contribute to the enhancement of your knowledge and skills?



To what extent is the programme beneficial in your preparation for higher studies?

Answer	Count	Percentage
To a great extent (A1)	5	3.68%
To a good extent (A2)	41	30.15%
Somewhat (A3)	28	20.59%
A little (A4)	22	16.18%
Not at all (A5)	20	14.71%
No answer	6	4.41%
Not completed or Not displayed	14	10.29%

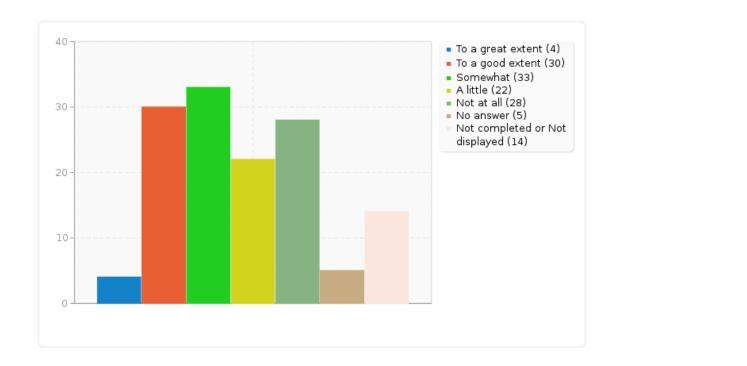
To what extent is the programme beneficial in your preparation for higher studies?



To what extent does the programme contribute to the developement of your employability skills?

Answer	Count	Percentage
To a great extent (A1)	4	2.94%
To a good extent (A2)	30	22.06%
Somewhat (A3)	33	24.26%
A little (A4)	22	16.18%
Not at all (A5)	28	20.59%
No answer	5	3.68%
Not completed or Not displayed	14	10.29%

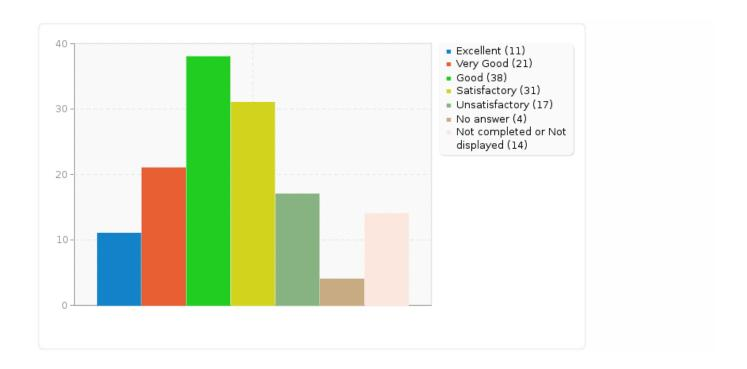
To what extent does the programme contribute to the developement of your employability skills?



Rate the applicability and practical value of the programme.

Answer	Count	Percentage
Excellent (A1)	11	8.09%
Very Good (A2)	21	15.44%
Good (A3)	38	27.94%
Satisfactory (A4)	31	22.79%
Unsatisfactory (A5)	17	12.50%
No answer	4	2.94%
Not completed or Not displayed	14	10.29%

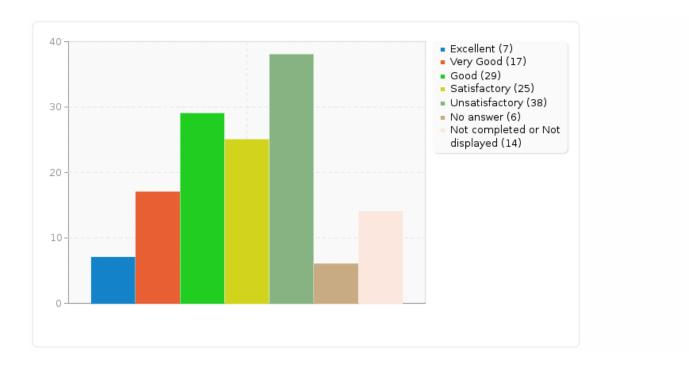
Rate the applicability and practical value of the programme.



#### Rate the teacher-student relationship of the department.

Answer	Count	Percentage
Excellent (A1)	7	5.15%
Very Good (A2)	17	12.50%
Good (A3)	29	21.32%
Satisfactory (A4)	25	18.38%
Unsatisfactory (A5)	38	27.94%
No answer	6	4.41%
Not completed or Not displayed	14	10.29%

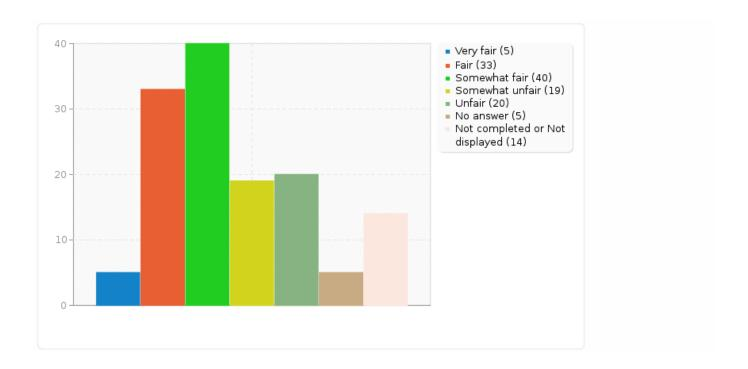
Rate the teacher-student relationship of the department.



#### Rate the internal evaluation process of the programme.

Answer	Count	Percentage
Very fair (A1)	5	3.68%
Fair (A2)	33	24.26%
Somewhat fair (A3)	40	29.41%
Somewhat unfair (A4)	19	13.97%
Unfair (A5)	20	14.71%
No answer	5	3.68%
Not completed or Not displayed	14	10.29%

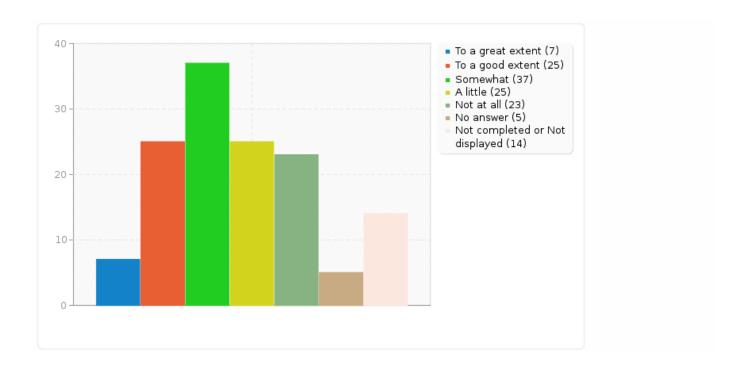
Rate the internal evaluation process of the programme.



To what extent does the department help you in meeting your academic needs?

Answer	Count	Percentage
To a great extent (A1)	7	5.15%
To a good extent (A2)	25	18.38%
Somewhat (A3)	37	27.21%
A little (A4)	25	18.38%
Not at all (A5)	23	16.91%
No answer	5	3.68%
Not completed or Not displayed	14	10.29%

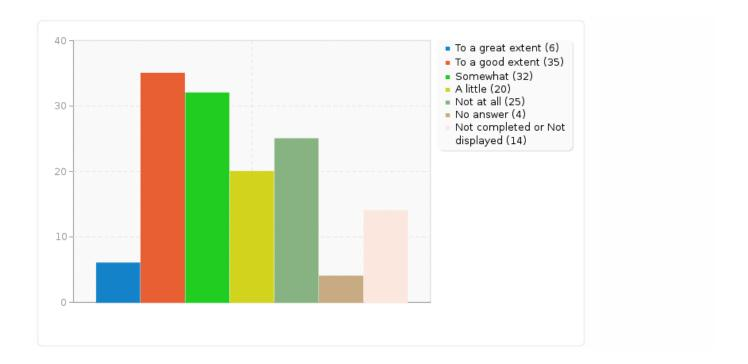
To what extent does the department help you in meeting your academic needs?



To what extent does the department encourge the participation of students in co-curricular and extracurricular activities?

Answer	Count	Percentage
To a great extent (A1)	6	4.41%
To a good extent (A2)	35	25.74%
Somewhat (A3)	32	23.53%
A little (A4)	20	14.71%
Not at all (A5)	25	18.38%
No answer	4	2.94%
Not completed or Not displayed	14	10.29%

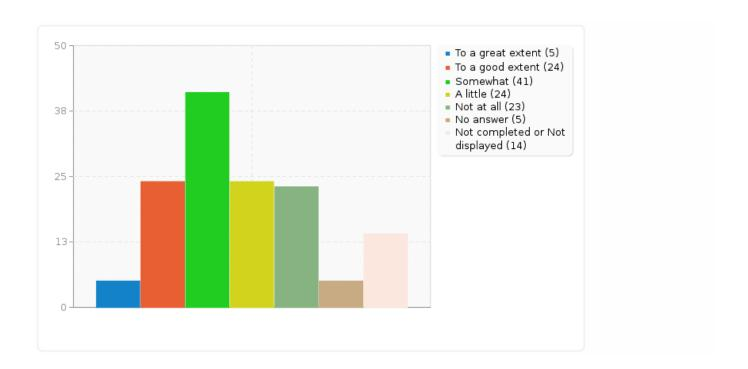
To what extent does the department encourge the participation of students in co-curricular and extracurricular activities?



Does the department initiate innovative practices in the transaction of the curriculum?

Answer	Count	Percentage
To a great extent (A1)	5	3.68%
To a good extent (A2)	24	17.65%
Somewhat (A3)	41	30.15%
A little (A4)	24	17.65%
Not at all (A5)	23	16.91%
No answer	5	3.68%
Not completed or Not displayed	14	10.29%

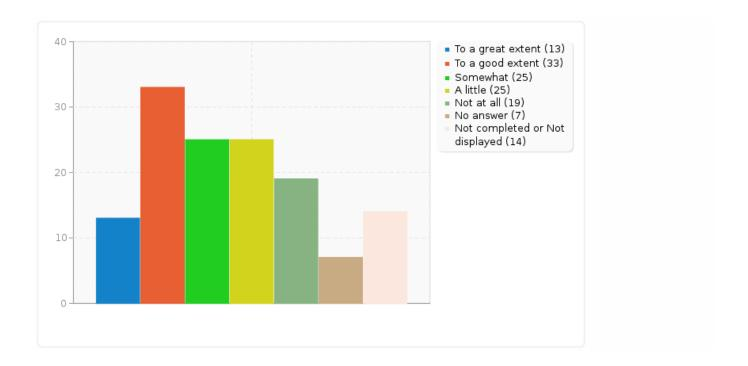
Does the department initiate innovative practices in the transaction of the curriculum?



To what extent would you like to keep in touch with the department in future?

Answer	Count	Percentage
To a great extent (A1)	13	9.56%
To a good extent (A2)	33	24.26%
Somewhat (A3)	25	18.38%
A little (A4)	25	18.38%
Not at all (A5)	19	13.97%
No answer	7	5.15%
Not completed or Not displayed	14	10.29%

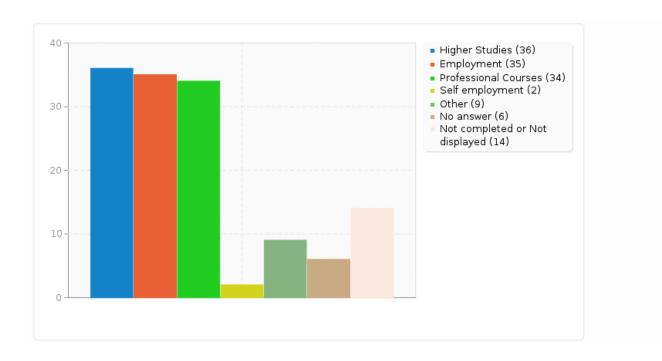
To what extent would you like to keep in touch with the department in future?

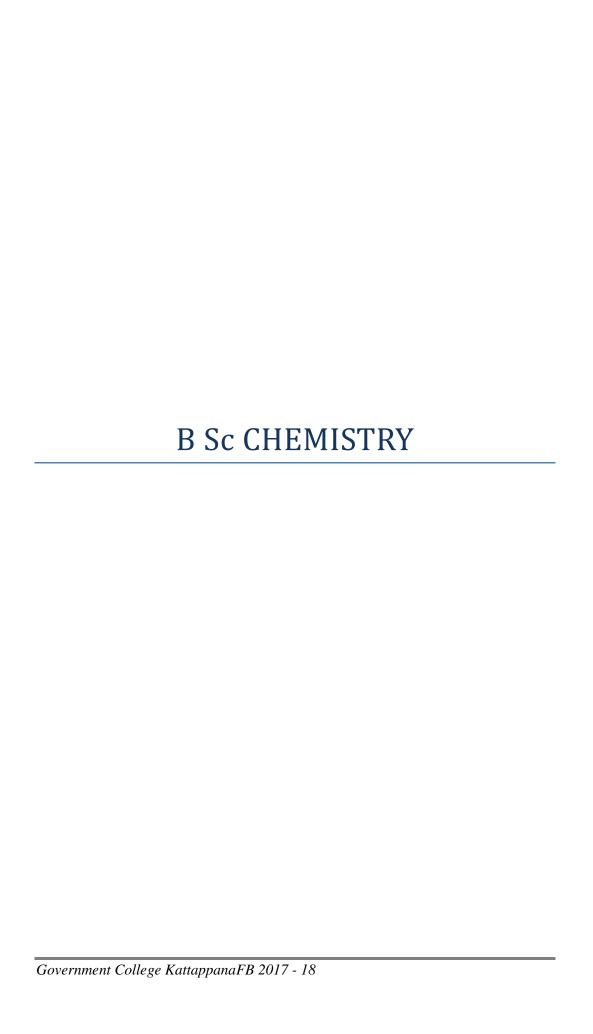


### What do you plan to do after the completion of the programme?

Answer	Count	Percentage
Higher Studies (A1)	36	26.47%
Employment (A2)	35	25.74%
Professional Courses (A4)	34	25.00%
Self employment (A3)	2	1.47%
Other (A5)	9	6.62%
No answer	6	4.41%
Not completed or Not displayed	14	10.29%

#### What do you plan to do after the completion of the programme?





#### Results

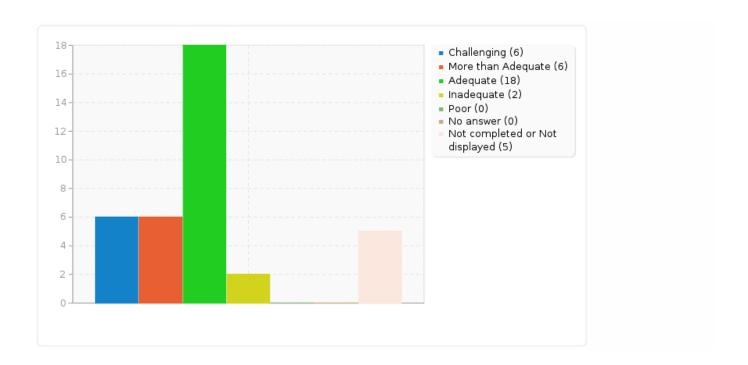
### Survey 619527

Number of records in this query:	37
Total records in survey:	335
Percentage of total:	11.04%

#### Rate the curriculum and syllabi of the programme.

Answer	Count	Percentage
Challenging (A1)	6	16.22%
More than Adequate (A2)	6	16.22%
Adequate (A3)	18	48.65%
Inadequate (A4)	2	5.41%
Poor (A5)	0	0.00%
No answer	0	0.00%
Not completed or Not displayed	5	13.51%

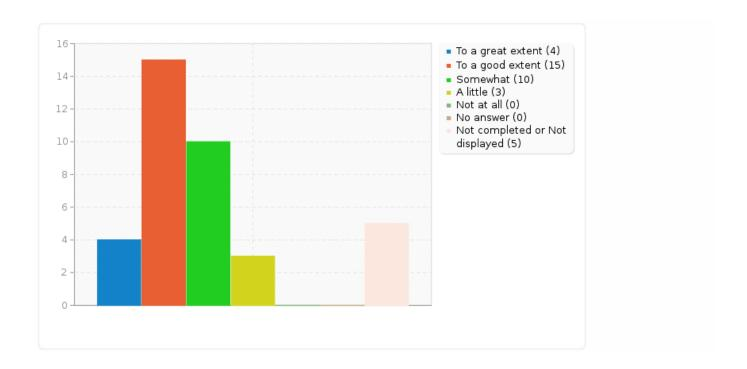
Rate the curriculum and syllabi of the programme.



To what extent does the programme contribute to the enhancement of your knowledge and skills?

Answer	Count	Percentage
To a great extent (A1)	4	10.81%
To a good extent (A2)	15	40.54%
Somewhat (A3)	10	27.03%
A little (A4)	3	8.11%
Not at all (A5)	0	0.00%
No answer	0	0.00%
Not completed or Not displayed	5	13.51%

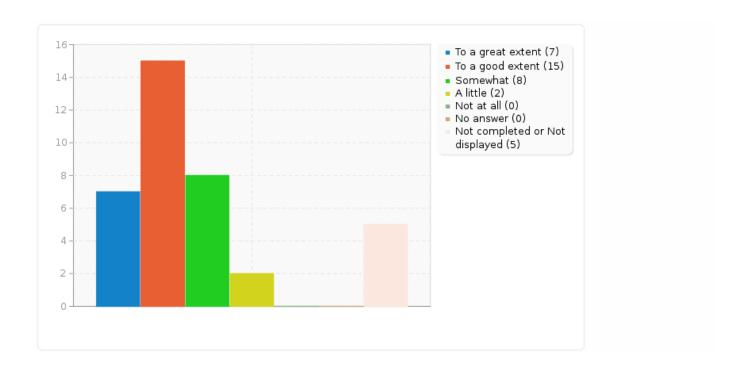
To what extent does the programme contribute to the enhancement of your knowledge and skills?



To what extent is the programme beneficial in your preparation for higher studies?

Answer	Count	Percentage
To a great extent (A1)	7	18.92%
To a good extent (A2)	15	40.54%
Somewhat (A3)	8	21.62%
A little (A4)	2	5.41%
Not at all (A5)	0	0.00%
No answer	0	0.00%
Not completed or Not displayed	5	13.51%

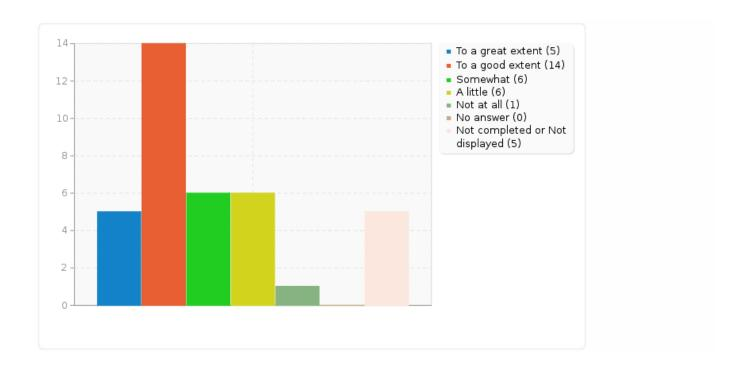
To what extent is the programme beneficial in your preparation for higher studies?



To what extent does the programme contribute to the developement of your employability skills?

Answer	Count	Percentage
To a great extent (A1)	5	13.51%
To a good extent (A2)	14	37.84%
Somewhat (A3)	6	16.22%
A little (A4)	6	16.22%
Not at all (A5)	1	2.70%
No answer	0	0.00%
Not completed or Not displayed	5	13.51%

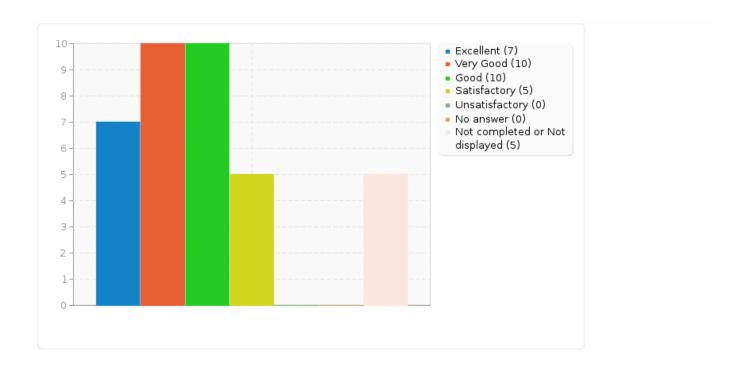
To what extent does the programme contribute to the developement of your employability skills?



Rate the applicability and practical value of the programme.

Answer	Count	Percentage
Excellent (A1)	7	18.92%
Very Good (A2)	10	27.03%
Good (A3)	10	27.03%
Satisfactory (A4)	5	13.51%
Unsatisfactory (A5)	0	0.00%
No answer	0	0.00%
Not completed or Not displayed	5	13.51%

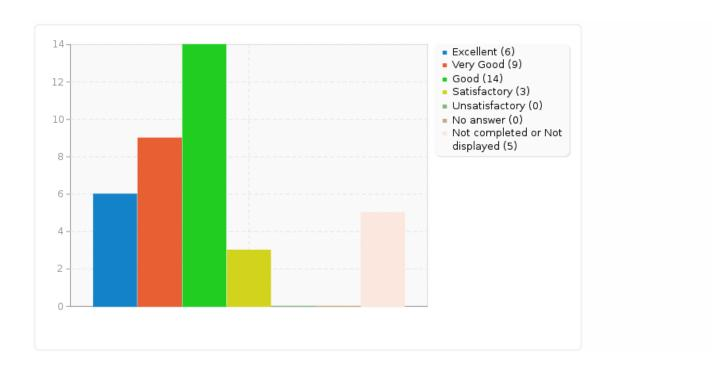
Rate the applicability and practical value of the programme.



#### Rate the teacher-student relationship of the department.

Answer	Count	Percentage
Excellent (A1)	6	16.22%
Very Good (A2)	9	24.32%
Good (A3)	14	37.84%
Satisfactory (A4)	3	8.11%
Unsatisfactory (A5)	0	0.00%
No answer	0	0.00%
Not completed or Not displayed	5	13.51%

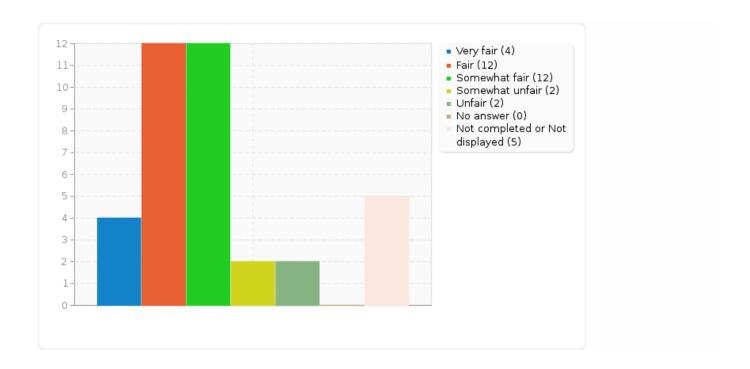
Rate the teacher-student relationship of the department.



### Rate the internal evaluation process of the programme.

Answer	Count	Percentage
Very fair (A1)	4	10.81%
Fair (A2)	12	32.43%
Somewhat fair (A3)	12	32.43%
Somewhat unfair (A4)	2	5.41%
Unfair (A5)	2	5.41%
No answer	0	0.00%
Not completed or Not displayed	5	13.51%

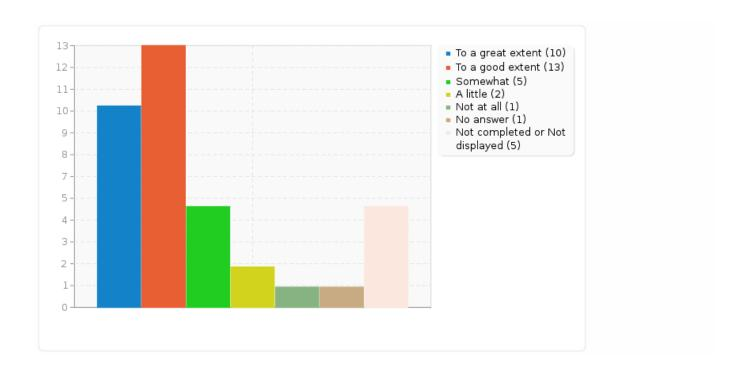
Rate the internal evaluation process of the programme.



To what extent does the department help you in meeting your academic needs?

Answer	Count	Percentage
To a great extent (A1)	10	27.03%
To a good extent (A2)	13	35.14%
Somewhat (A3)	5	13.51%
A little (A4)	2	5.41%
Not at all (A5)	1	2.70%
No answer	1	2.70%
Not completed or Not displayed	5	13.51%

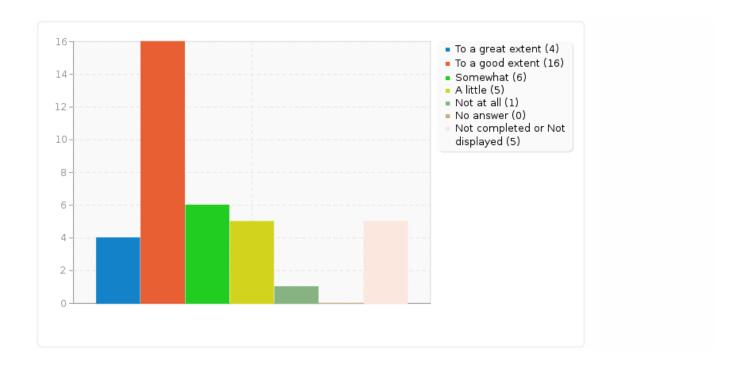
To what extent does the department help you in meeting your academic needs?



To what extent does the department encourge the participation of students in co-curricular and extracurricular activities?

Answer	Count	Percentage
To a great extent (A1)	4	10.81%
To a good extent (A2)	16	43.24%
Somewhat (A3)	6	16.22%
A little (A4)	5	13.51%
Not at all (A5)	1	2.70%
No answer	0	0.00%
Not completed or Not displayed	5	13.51%

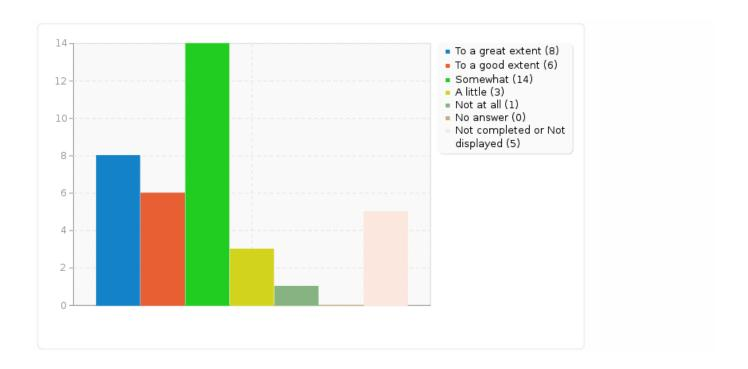
To what extent does the department encourge the participation of students in co-curricular and extracurricular activities?



Does the department initiate innovative practices in the transaction of the curriculum?

Answer	Count	Percentage
To a great extent (A1)	8	21.62%
To a good extent (A2)	6	16.22%
Somewhat (A3)	14	37.84%
A little (A4)	3	8.11%
Not at all (A5)	1	2.70%
No answer	0	0.00%
Not completed or Not displayed	5	13 51%

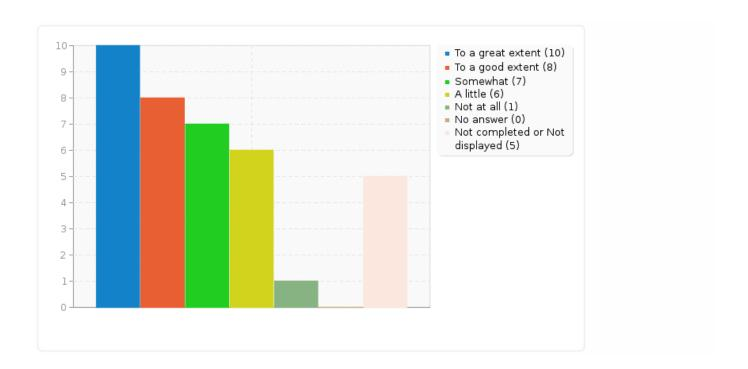
Does the department initiate innovative practices in the transaction of the curriculum?



To what extent would you like to keep in touch with the department in future?

Answer	Count	Percentage
To a great extent (A1)	10	27.03%
To a good extent (A2)	8	21.62%
Somewhat (A3)	7	18.92%
A little (A4)	6	16.22%
Not at all (A5)	1	2.70%
No answer	0	0.00%
Not completed or Not displayed	5	13.51%

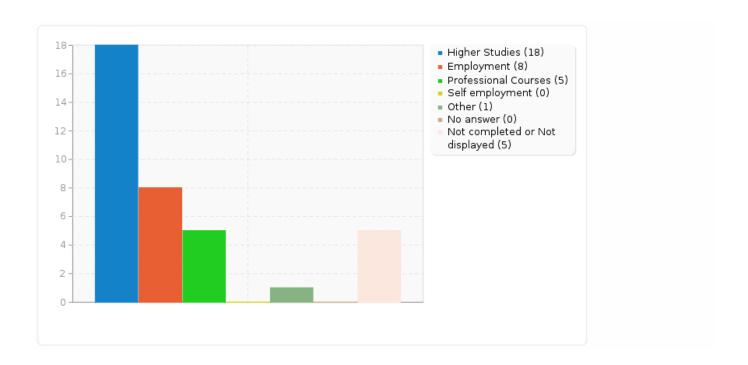
To what extent would you like to keep in touch with the department in future?

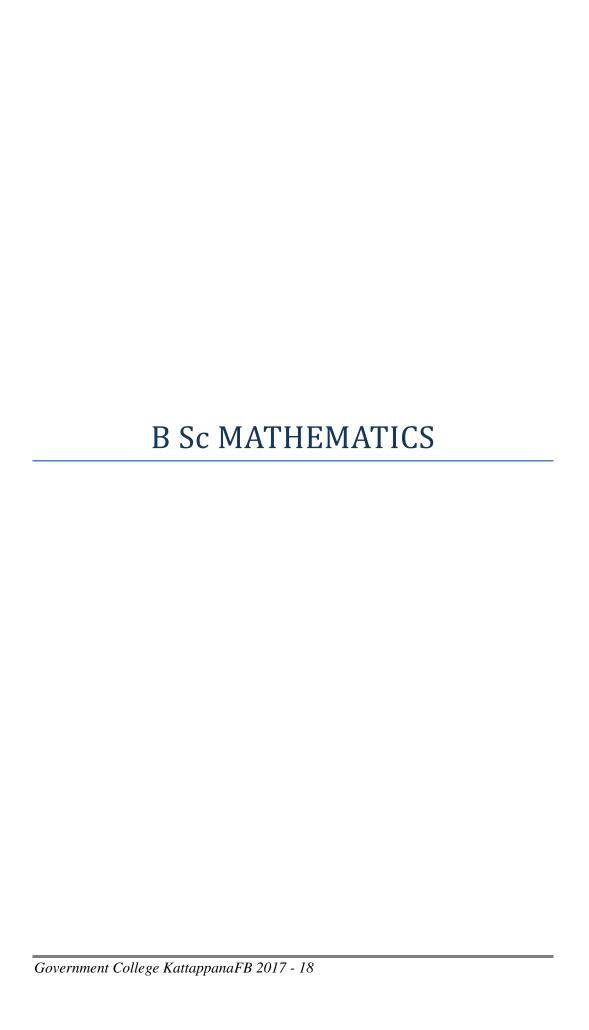


# What do you plan to do after the completion of the programme?

Answer	Count	Percentage
Higher Studies (A1)	18	48.65%
Employment (A2)	8	21.62%
Professional Courses (A4)	5	13.51%
Self employment (A3)	0	0.00%
Other (A5)	1	2.70%
No answer	0	0.00%
Not completed or Not displayed	5	13.51%

#### What do you plan to do after the completion of the programme?





#### Results

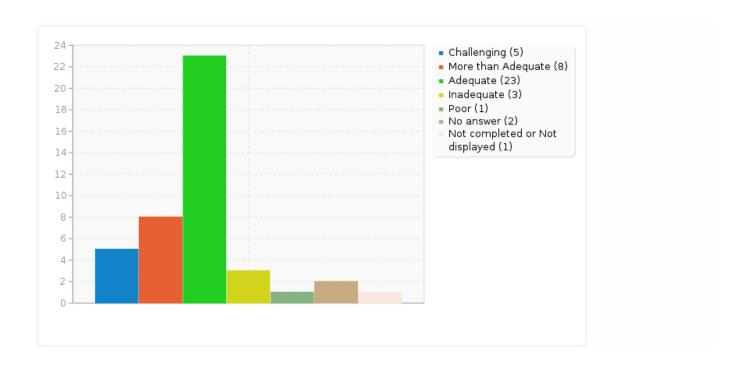
### Survey 619527

Number of records in this query:	43
Total records in survey:	335
Percentage of total:	12.84%

#### Rate the curriculum and syllabi of the programme.

Answer	Count	Percentage
Challenging (A1)	5	11.63%
More than Adequate (A2)	8	18.60%
Adequate (A3)	23	53.49%
Inadequate (A4)	3	6.98%
Poor (A5)	1	2.33%
No answer	2	4.65%
Not completed or Not displayed	1	2.33%

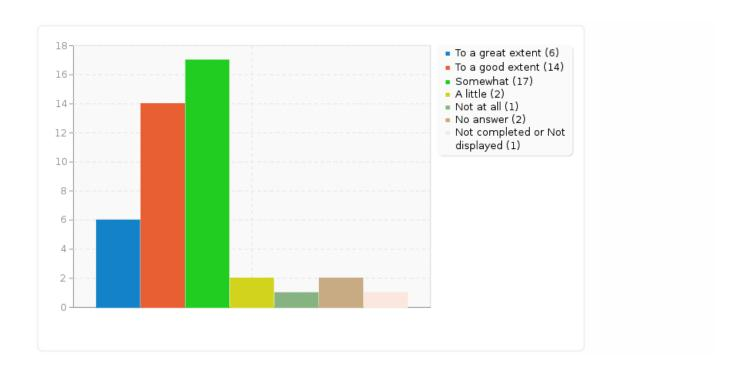
Rate the curriculum and syllabi of the programme.



To what extent does the programme contribute to the enhancement of your knowledge and skills?

Answer	Count	Percentage
To a great extent (A1)	6	13.95%
To a good extent (A2)	14	32.56%
Somewhat (A3)	17	39.53%
A little (A4)	2	4.65%
Not at all (A5)	1	2.33%
No answer	2	4.65%
Not completed or Not displayed	1	2.33%

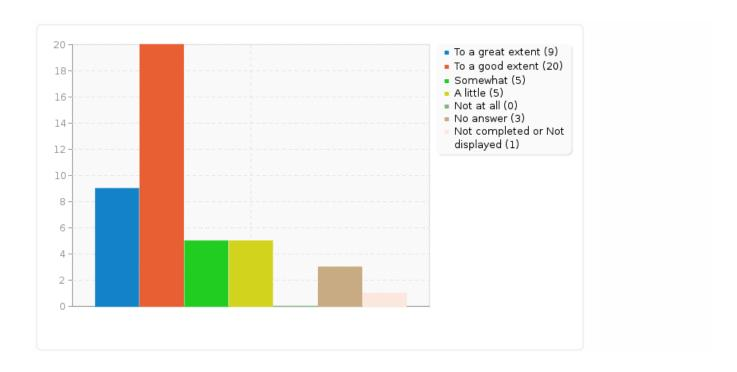
To what extent does the programme contribute to the enhancement of your knowledge and skills?



To what extent is the programme beneficial in your preparation for higher studies?

Answer	Count	Percentage
To a great extent (A1)	9	20.93%
To a good extent (A2)	20	46.51%
Somewhat (A3)	5	11.63%
A little (A4)	5	11.63%
Not at all (A5)	0	0.00%
No answer	3	6.98%
Not completed or Not displayed	1	2.33%

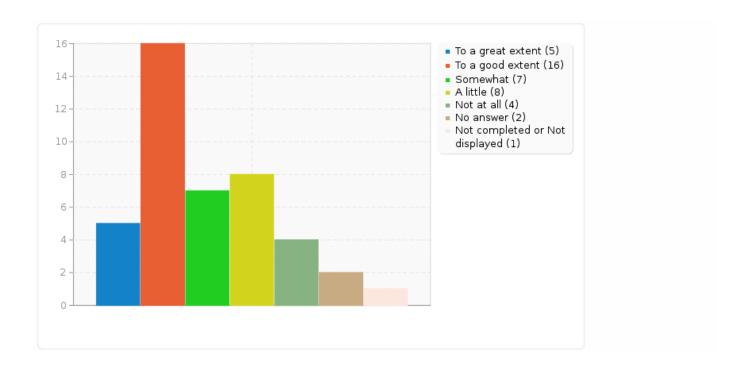
To what extent is the programme beneficial in your preparation for higher studies?



To what extent does the programme contribute to the developement of your employability skills?

Answer	Count	Percentage
To a great extent (A1)	5	11.63%
To a good extent (A2)	16	37.21%
Somewhat (A3)	7	16.28%
A little (A4)	8	18.60%
Not at all (A5)	4	9.30%
No answer	2	4.65%
Not completed or Not displayed	1	2.33%

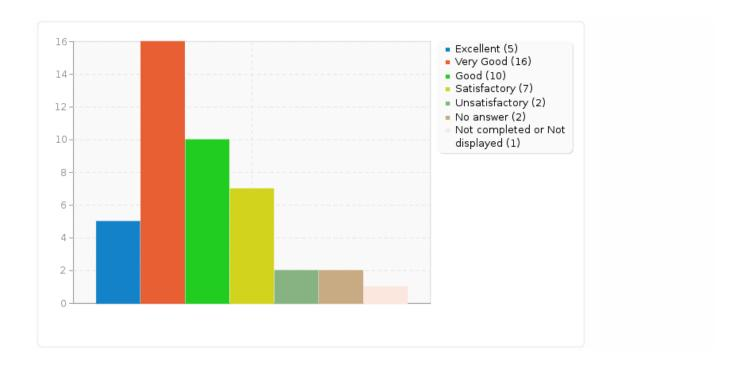
To what extent does the programme contribute to the developement of your employability skills?



Rate the applicability and practical value of the programme.

Answer	Count	Percentage
Excellent (A1)	5	11.63%
Very Good (A2)	16	37.21%
Good (A3)	10	23.26%
Satisfactory (A4)	7	16.28%
Unsatisfactory (A5)	2	4.65%
No answer	2	4.65%
Not completed or Not displayed	1	2.33%

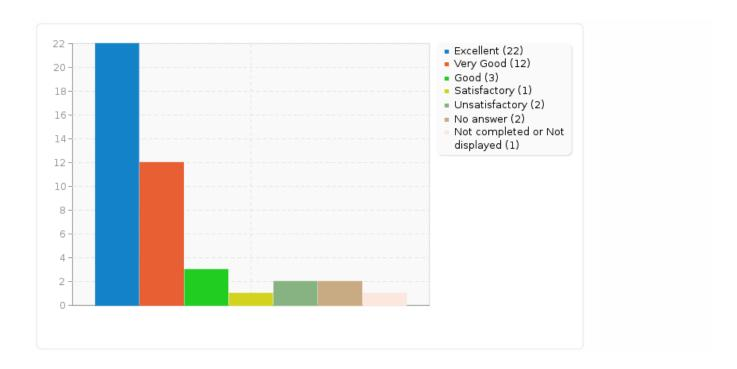
Rate the applicability and practical value of the programme.



#### Rate the teacher-student relationship of the department.

Answer	Count	Percentage
Excellent (A1)	22	51.16%
Very Good (A2)	12	27.91%
Good (A3)	3	6.98%
Satisfactory (A4)	1	2.33%
Unsatisfactory (A5)	2	4.65%
No answer	2	4.65%
Not completed or Not displayed	1	2.33%

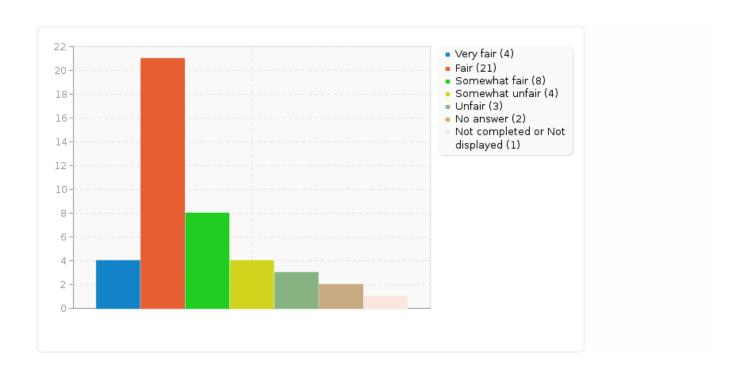
Rate the teacher-student relationship of the department.



### Rate the internal evaluation process of the programme.

Answer	Count	Percentage
Very fair (A1)	4	9.30%
Fair (A2)	21	48.84%
Somewhat fair (A3)	8	18.60%
Somewhat unfair (A4)	4	9.30%
Unfair (A5)	3	6.98%
No answer	2	4.65%
Not completed or Not displayed	1	2.33%

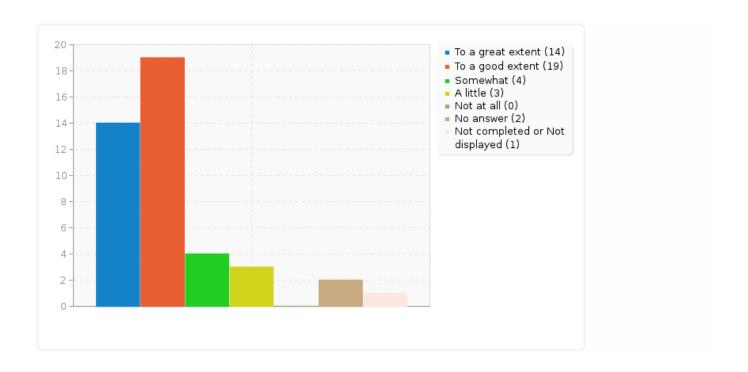
Rate the internal evaluation process of the programme.



To what extent does the department help you in meeting your academic needs?

Answer	Count	Percentage
To a great extent (A1)	14	32.56%
To a good extent (A2)	19	44.19%
Somewhat (A3)	4	9.30%
A little (A4)	3	6.98%
Not at all (A5)	0	0.00%
No answer	2	4.65%
Not completed or Not displayed	1	2.33%

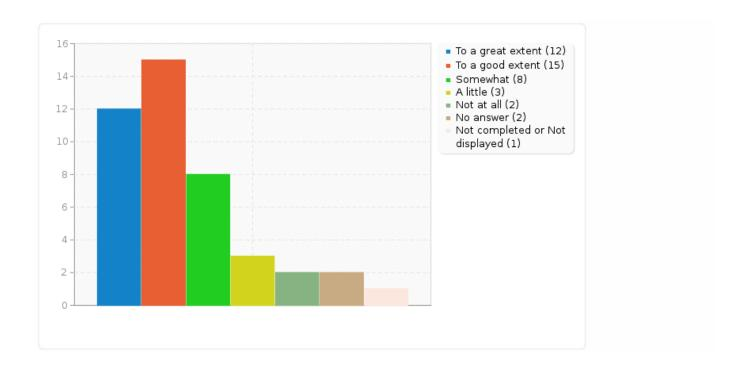
To what extent does the department help you in meeting your academic needs?



To what extent does the department encourge the participation of students in co-curricular and extracurricular activities?

Answer	Count	Percentage
To a great extent (A1)	12	27.91%
To a good extent (A2)	15	34.88%
Somewhat (A3)	8	18.60%
A little (A4)	3	6.98%
Not at all (A5)	2	4.65%
No answer	2	4.65%
Not completed or Not displayed	1	2.33%

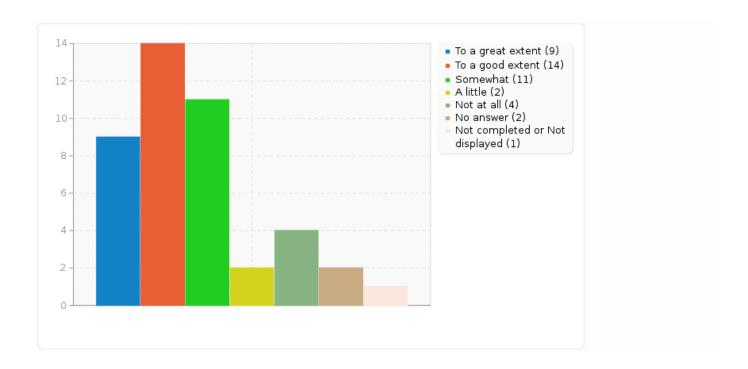
To what extent does the department encourge the participation of students in co-curricular and extracurricular activities?



Does the department initiate innovative practices in the transaction of the curriculum?

Answer	Count	Percentage
To a great extent (A1)	9	20.93%
To a good extent (A2)	14	32.56%
Somewhat (A3)	11	25.58%
A little (A4)	2	4.65%
Not at all (A5)	4	9.30%
No answer	2	4.65%
Not completed or Not displayed	1	2 33%

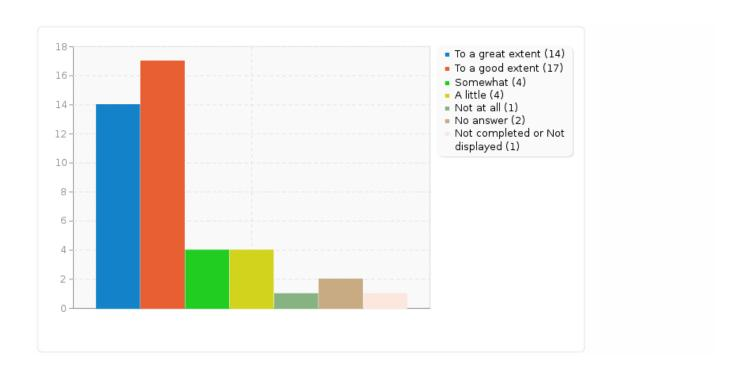
Does the department initiate innovative practices in the transaction of the curriculum?



To what extent would you like to keep in touch with the department in future?

Answer	Count	Percentage
To a great extent (A1)	14	32.56%
To a good extent (A2)	17	39.53%
Somewhat (A3)	4	9.30%
A little (A4)	4	9.30%
Not at all (A5)	1	2.33%
No answer	2	4.65%
Not completed or Not displayed	1	2.33%

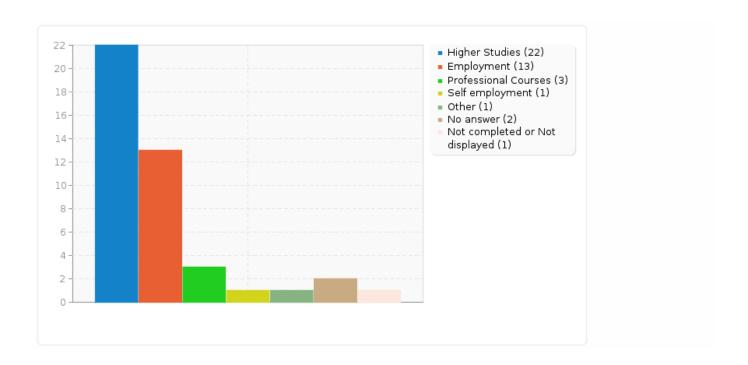
To what extent would you like to keep in touch with the department in future?



## What do you plan to do after the completion of the programme?

Answer	Count	Percentage
Higher Studies (A1)	22	51.16%
Employment (A2)	13	30.23%
Professional Courses (A4)	3	6.98%
Self employment (A3)	1	2.33%
Other (A5)	1	2.33%
No answer	2	4.65%
Not completed or Not displayed	1	2.33%

### What do you plan to do after the completion of the programme?





### Results

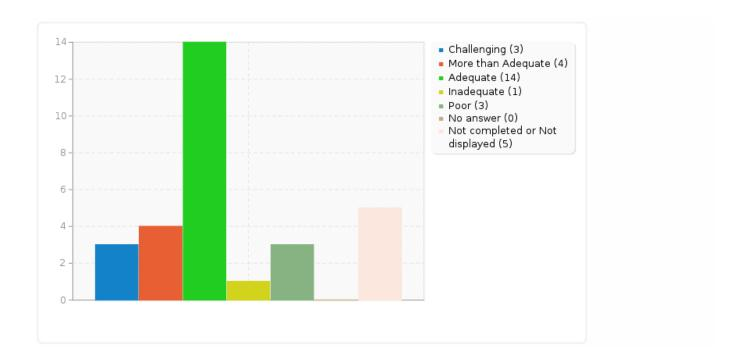
## Survey 619527

Number of records in this query:	30
Total records in survey:	335
Percentage of total:	8.96%

### Rate the curriculum and syllabi of the programme.

Answer	Count	Percentage
Challenging (A1)	3	10.00%
More than Adequate (A2)	4	13.33%
Adequate (A3)	14	46.67%
Inadequate (A4)	1	3.33%
Poor (A5)	3	10.00%
No answer	0	0.00%
Not completed or Not displayed	5	16.67%

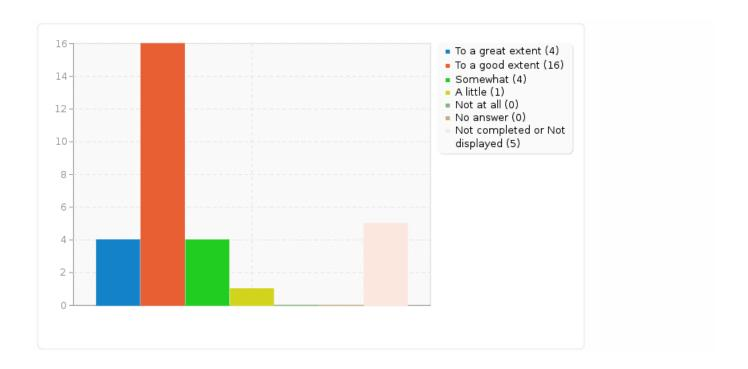
Rate the curriculum and syllabi of the programme.



To what extent does the programme contribute to the enhancement of your knowledge and skills?

Answer	Count	Percentage
To a great extent (A1)	4	13.33%
To a good extent (A2)	16	53.33%
Somewhat (A3)	4	13.33%
A little (A4)	1	3.33%
Not at all (A5)	0	0.00%
No answer	0	0.00%
Not completed or Not displayed	5	16.67%

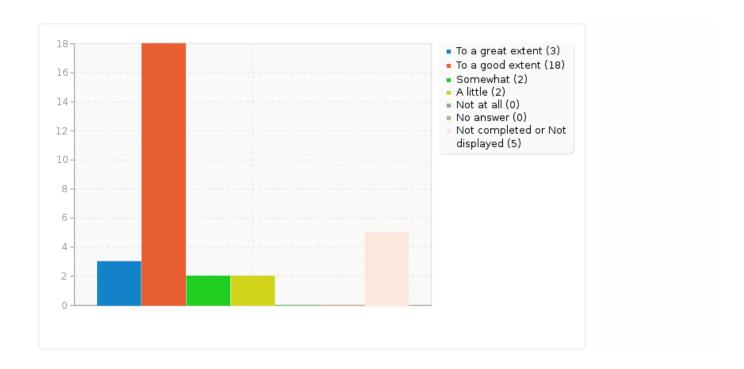
To what extent does the programme contribute to the enhancement of your knowledge and skills?



To what extent is the programme beneficial in your preparation for higher studies?

Answer	Count	Percentage
To a great extent (A1)	3	10.00%
To a good extent (A2)	18	60.00%
Somewhat (A3)	2	6.67%
A little (A4)	2	6.67%
Not at all (A5)	0	0.00%
No answer	0	0.00%
Not completed or Not displayed	5	16.67%

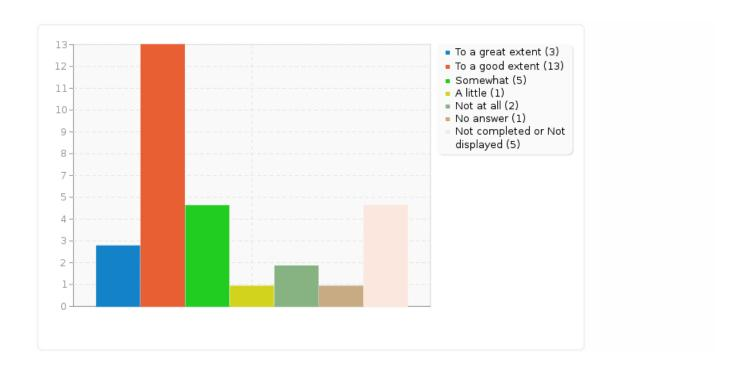
To what extent is the programme beneficial in your preparation for higher studies?



To what extent does the programme contribute to the developement of your employability skills?

Answer	Count	Percentage
To a great extent (A1)	3	10.00%
To a good extent (A2)	13	43.33%
Somewhat (A3)	5	16.67%
A little (A4)	1	3.33%
Not at all (A5)	2	6.67%
No answer	1	3.33%
Not completed or Not displayed	5	16.67%

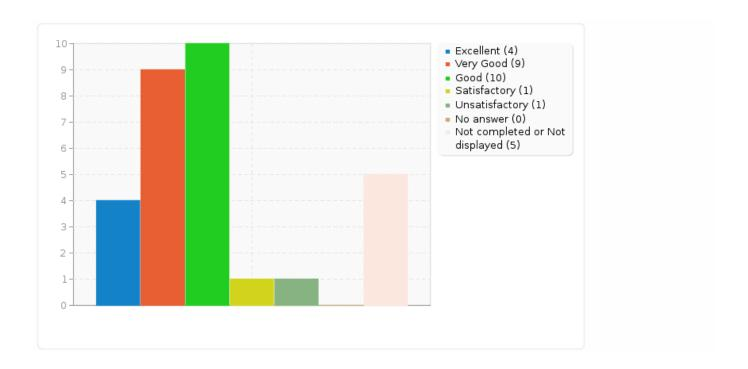
To what extent does the programme contribute to the developement of your employability skills?



Rate the applicability and practical value of the programme.

Answer	Count	Percentage
Excellent (A1)	4	13.33%
Very Good (A2)	9	30.00%
Good (A3)	10	33.33%
Satisfactory (A4)	1	3.33%
Unsatisfactory (A5)	1	3.33%
No answer	0	0.00%
Not completed or Not displayed	5	16.67%

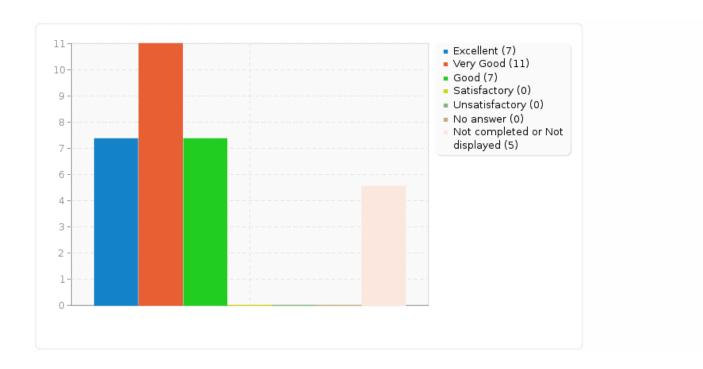
Rate the applicability and practical value of the programme.



### Rate the teacher-student relationship of the department.

Answer	Count	Percentage
Excellent (A1)	7	23.33%
Very Good (A2)	11	36.67%
Good (A3)	7	23.33%
Satisfactory (A4)	0	0.00%
Unsatisfactory (A5)	0	0.00%
No answer	0	0.00%
Not completed or Not displayed	5	16.67%

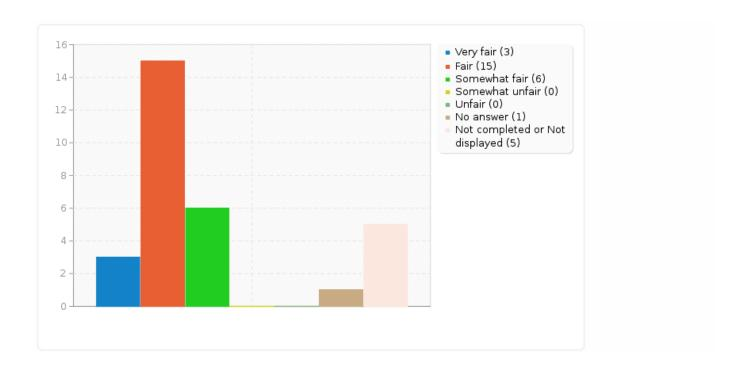
Rate the teacher-student relationship of the department.



## Rate the internal evaluation process of the programme.

Answer	Count	Percentage
Very fair (A1)	3	10.00%
Fair (A2)	15	50.00%
Somewhat fair (A3)	6	20.00%
Somewhat unfair (A4)	0	0.00%
Unfair (A5)	0	0.00%
No answer	1	3.33%
Not completed or Not displayed	5	16.67%

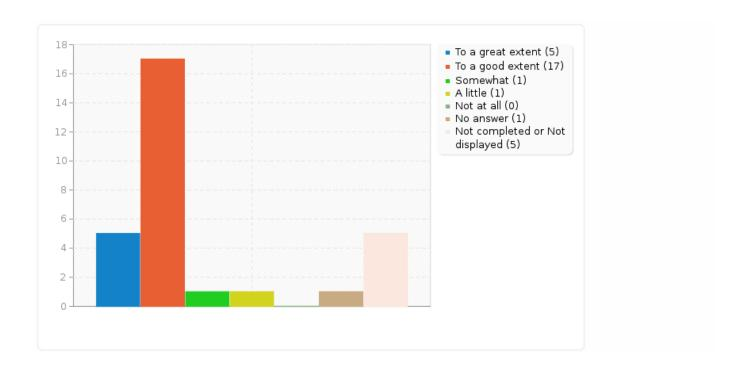
Rate the internal evaluation process of the programme.



To what extent does the department help you in meeting your academic needs?

Answer	Count	Percentage
To a great extent (A1)	5	16.67%
To a good extent (A2)	17	56.67%
Somewhat (A3)	1	3.33%
A little (A4)	1	3.33%
Not at all (A5)	0	0.00%
No answer	1	3.33%
Not completed or Not displayed	5	16 67%

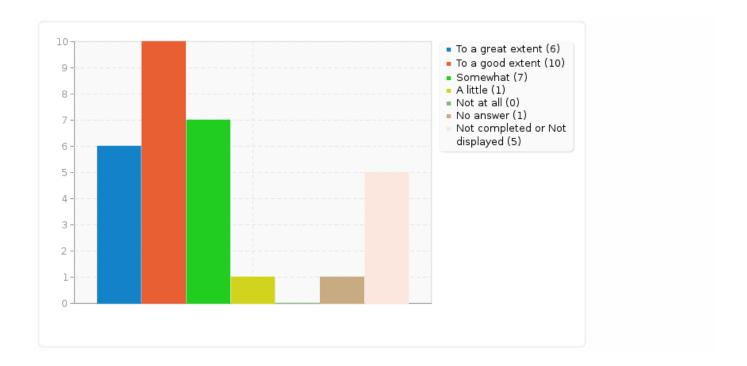
To what extent does the department help you in meeting your academic needs?



To what extent does the department encourge the participation of students in co-curricular and extracurricular activities?

Answer	Count	Percentage
To a great extent (A1)	6	20.00%
To a good extent (A2)	10	33.33%
Somewhat (A3)	7	23.33%
A little (A4)	1	3.33%
Not at all (A5)	0	0.00%
No answer	1	3.33%
Not completed or Not displayed	5	16.67%

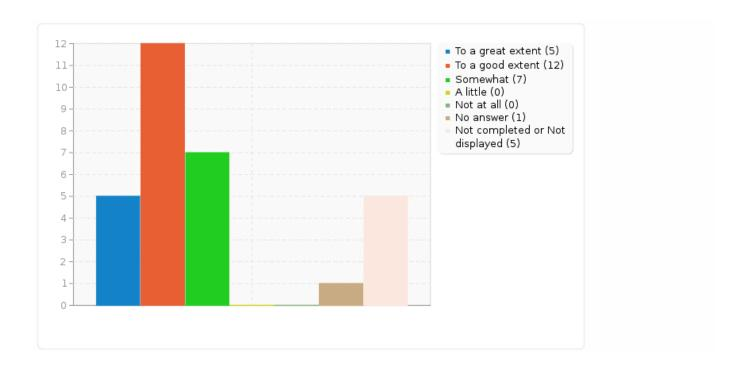
To what extent does the department encourge the participation of students in co-curricular and extracurricular activities?



Does the department initiate innovative practices in the transaction of the curriculum?

Answer	Count	Percentage
To a great extent (A1)	5	16.67%
To a good extent (A2)	12	40.00%
Somewhat (A3)	7	23.33%
A little (A4)	0	0.00%
Not at all (A5)	0	0.00%
No answer	1	3.33%
Not completed or Not displayed	5	16.67%

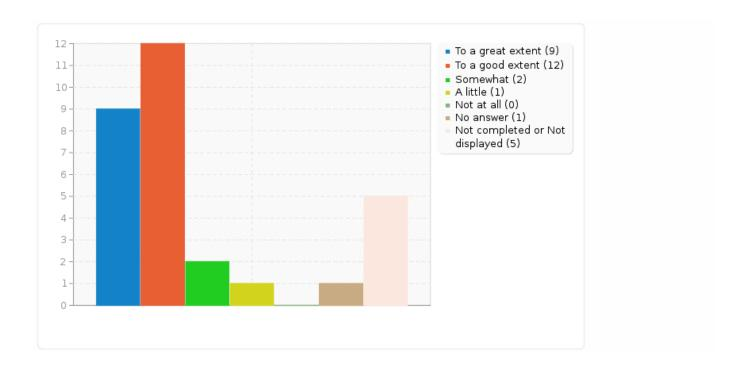
Does the department initiate innovative practices in the transaction of the curriculum?



To what extent would you like to keep in touch with the department in future?

Answer	Count	Percentage
To a great extent (A1)	9	30.00%
To a good extent (A2)	12	40.00%
Somewhat (A3)	2	6.67%
A little (A4)	1	3.33%
Not at all (A5)	0	0.00%
No answer	1	3.33%
Not completed or Not displayed	5	16.67%

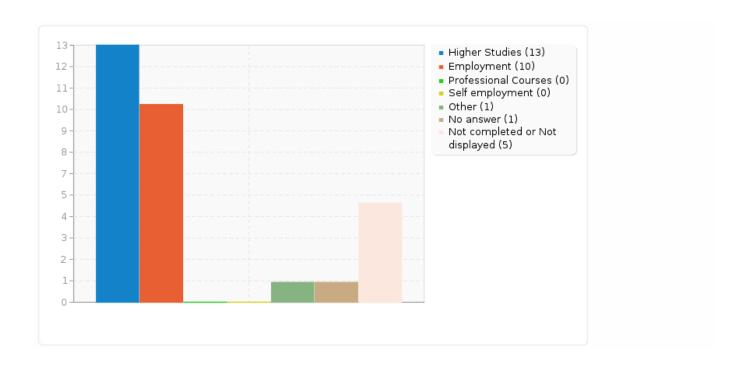
To what extent would you like to keep in touch with the department in future?



## What do you plan to do after the completion of the programme?

Answer	Count	Percentage
Higher Studies (A1)	13	43.33%
Employment (A2)	10	33.33%
Professional Courses (A4)	0	0.00%
Self employment (A3)	0	0.00%
Other (A5)	1	3.33%
No answer	1	3.33%
Not completed or Not displayed	5	16.67%

### What do you plan to do after the completion of the programme?





### Results

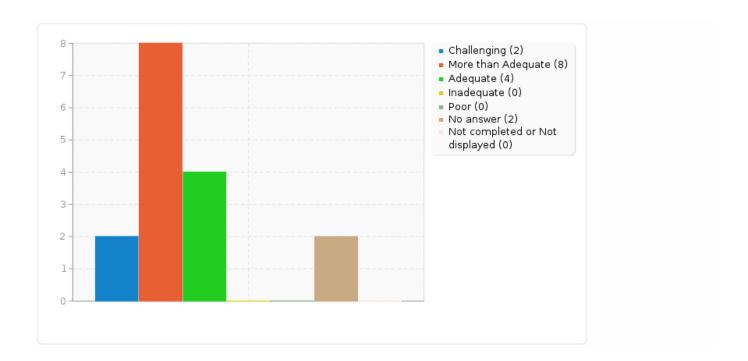
## Survey 619527

Number of records in this query:	16
Total records in survey:	335
Percentage of total:	4.78%

### Rate the curriculum and syllabi of the programme.

Answer	Count	Percentage
Challenging (A1)	2	12.50%
More than Adequate (A2)	8	50.00%
Adequate (A3)	4	25.00%
Inadequate (A4)	0	0.00%
Poor (A5)	0	0.00%
No answer	2	12.50%
Not completed or Not displayed	0	0.00%

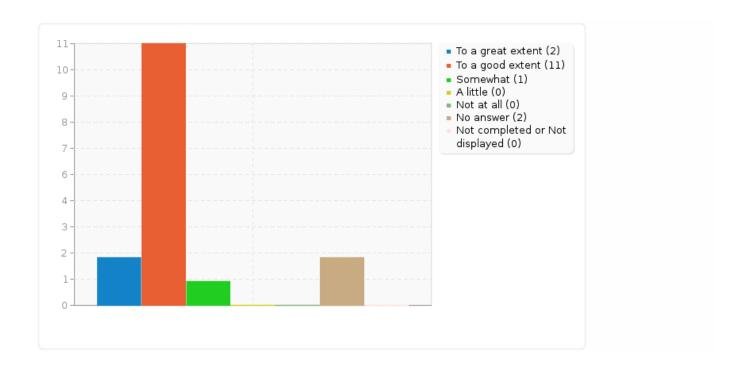
Rate the curriculum and syllabi of the programme.



To what extent does the programme contribute to the enhancement of your knowledge and skills?

Answer	Count	Percentage
To a great extent (A1)	2	12.50%
To a good extent (A2)	11	68.75%
Somewhat (A3)	1	6.25%
A little (A4)	0	0.00%
Not at all (A5)	0	0.00%
No answer	2	12.50%
Not completed or Not displayed	0	0.00%

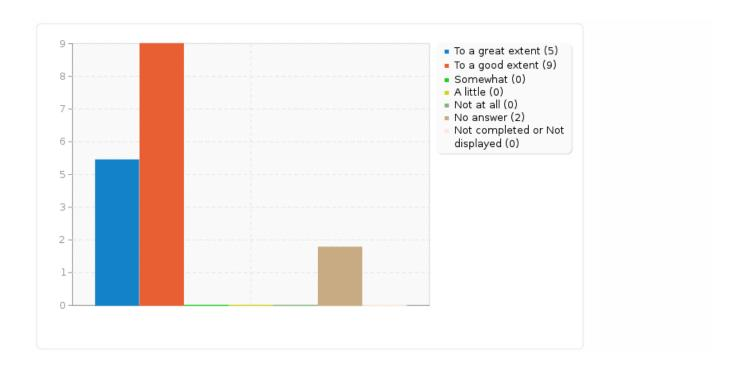
To what extent does the programme contribute to the enhancement of your knowledge and skills?



To what extent is the programme beneficial in your preparation for higher studies?

Answer	Count	Percentage
To a great extent (A1)	5	31.25%
To a good extent (A2)	9	56.25%
Somewhat (A3)	0	0.00%
A little (A4)	0	0.00%
Not at all (A5)	0	0.00%
No answer	2	12.50%
Not completed or Not displayed	0	0.00%

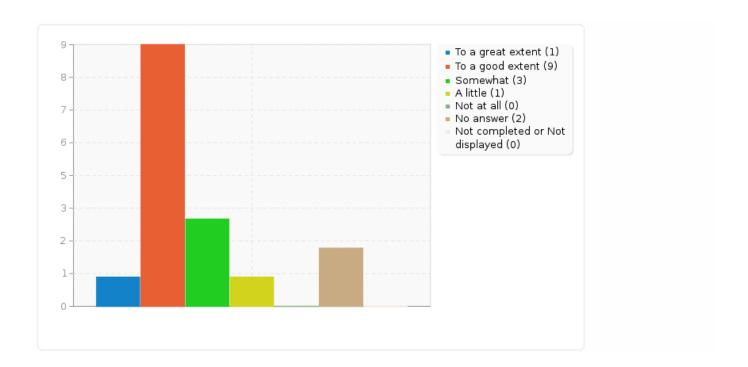
To what extent is the programme beneficial in your preparation for higher studies?



To what extent does the programme contribute to the developement of your employability skills?

Answer	Count	Percentage
To a great extent (A1)	1	6.25%
To a good extent (A2)	9	56.25%
Somewhat (A3)	3	18.75%
A little (A4)	1	6.25%
Not at all (A5)	0	0.00%
No answer	2	12.50%
Not completed or Not displayed	0	0.00%

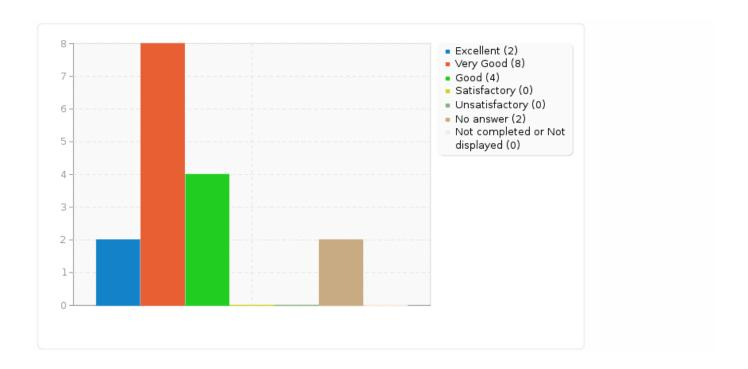
To what extent does the programme contribute to the developement of your employability skills?



Rate the applicability and practical value of the programme.

Answer	Count	Percentage
Excellent (A1)	2	12.50%
Very Good (A2)	8	50.00%
Good (A3)	4	25.00%
Satisfactory (A4)	0	0.00%
Unsatisfactory (A5)	0	0.00%
No answer	2	12.50%
Not completed or Not displayed	0	0.00%

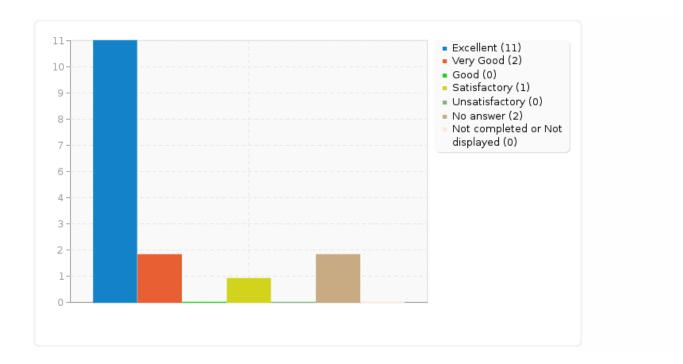
Rate the applicability and practical value of the programme.



#### Rate the teacher-student relationship of the department.

Answer	Count	Percentage
Excellent (A1)	11	68.75%
Very Good (A2)	2	12.50%
Good (A3)	0	0.00%
Satisfactory (A4)	1	6.25%
Unsatisfactory (A5)	0	0.00%
No answer	2	12.50%
Not completed or Not displayed	0	0.00%

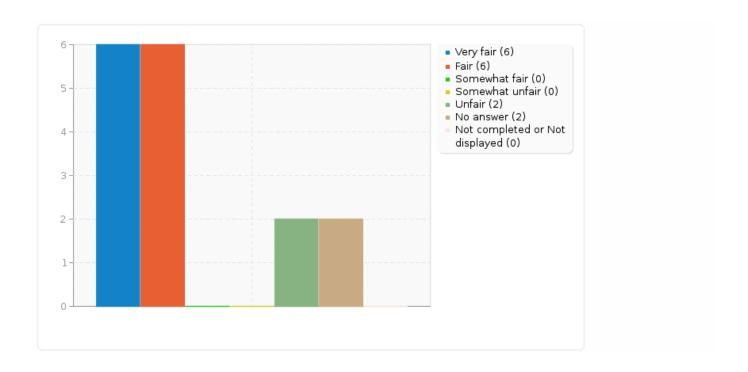
Rate the teacher-student relationship of the department.



## Rate the internal evaluation process of the programme.

Answer	Count	Percentage
Very fair (A1)	6	37.50%
Fair (A2)	6	37.50%
Somewhat fair (A3)	0	0.00%
Somewhat unfair (A4)	0	0.00%
Unfair (A5)	2	12.50%
No answer	2	12.50%
Not completed or Not displayed	0	0.00%

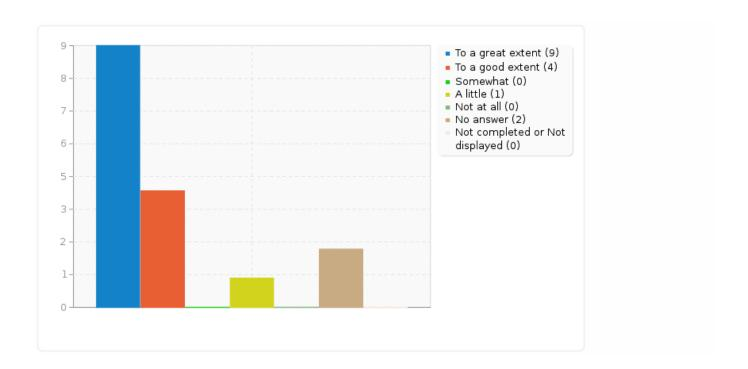
Rate the internal evaluation process of the programme.



To what extent does the department help you in meeting your academic needs?

Answer	Count	Percentage
To a great extent (A1)	9	56.25%
To a good extent (A2)	4	25.00%
Somewhat (A3)	0	0.00%
A little (A4)	1	6.25%
Not at all (A5)	0	0.00%
No answer	2	12.50%
Not completed or Not displayed	0	0.00%

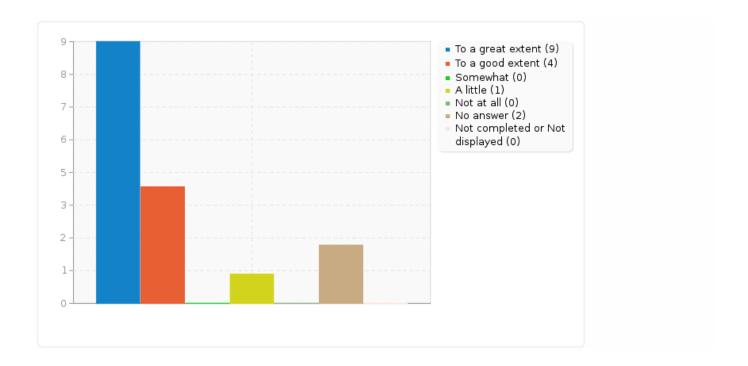
To what extent does the department help you in meeting your academic needs?



To what extent does the department encourge the participation of students in co-curricular and extracurricular activities?

Answer	Count	Percentage
To a great extent (A1)	9	56.25%
To a good extent (A2)	4	25.00%
Somewhat (A3)	0	0.00%
A little (A4)	1	6.25%
Not at all (A5)	0	0.00%
No answer	2	12.50%
Not completed or Not displayed	0	0.00%

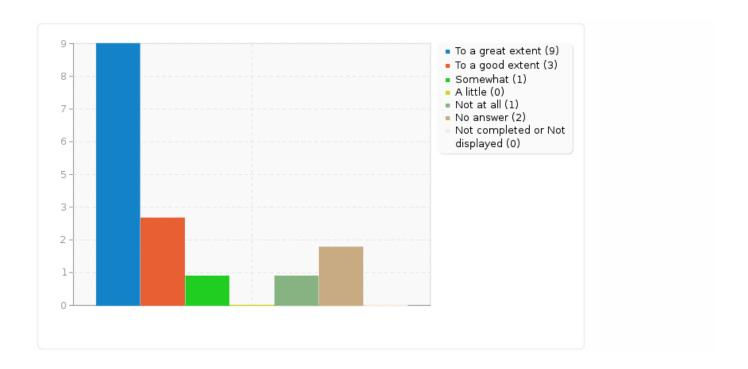
To what extent does the department encourge the participation of students in co-curricular and extracurricular activities?



Does the department initiate innovative practices in the transaction of the curriculum?

Answer	Count	Percentage
To a great extent (A1)	9	56.25%
To a good extent (A2)	3	18.75%
Somewhat (A3)	1	6.25%
A little (A4)	0	0.00%
Not at all (A5)	1	6.25%
No answer	2	12.50%
Not completed or Not displayed	0	0.00%

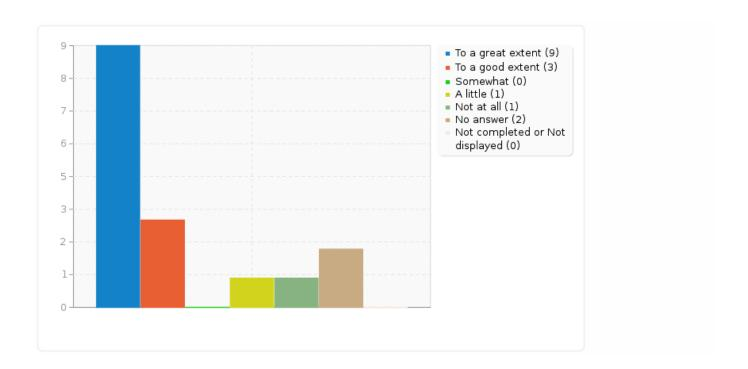
Does the department initiate innovative practices in the transaction of the curriculum?



To what extent would you like to keep in touch with the department in future?

Answer	Count	Percentage
		3
To a great extent (A1)	9	56.25%
To a good extent (A2)	3	18.75%
Somewhat (A3)	0	0.00%
A little (A4)	1	6.25%
Not at all (A5)	1	6.25%
No answer	2	12.50%
Not completed or Not displayed	0	0.00%

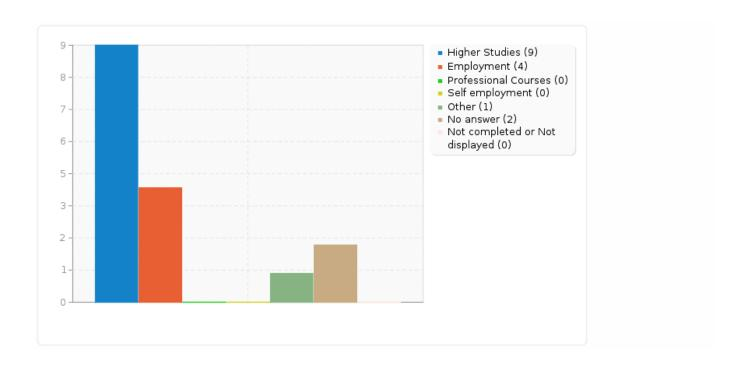
To what extent would you like to keep in touch with the department in future?



## What do you plan to do after the completion of the programme?

Answer	Count	Percentage
Higher Studies (A1)	9	56.25%
Employment (A2)	4	25.00%
Professional Courses (A4)	0	0.00%
Self employment (A3)	0	0.00%
Other (A5)	1	6.25%
No answer	2	12.50%
Not completed or Not displayed	0	0.00%

#### What do you plan to do after the completion of the programme?



# M COM

#### Results

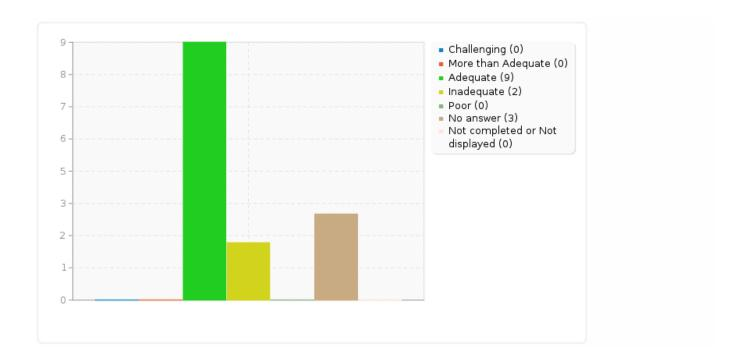
## Survey 619527

Number of records in this query:	14
Total records in survey:	335
Percentage of total:	4.18%

#### Rate the curriculum and syllabi of the programme.

Answer	Count	Percentage
Challenging (A1)	0	0.00%
More than Adequate (A2)	0	0.00%
Adequate (A3)	9	64.29%
Inadequate (A4)	2	14.29%
Poor (A5)	0	0.00%
No answer	3	21.43%
Not completed or Not displayed	0	0.00%

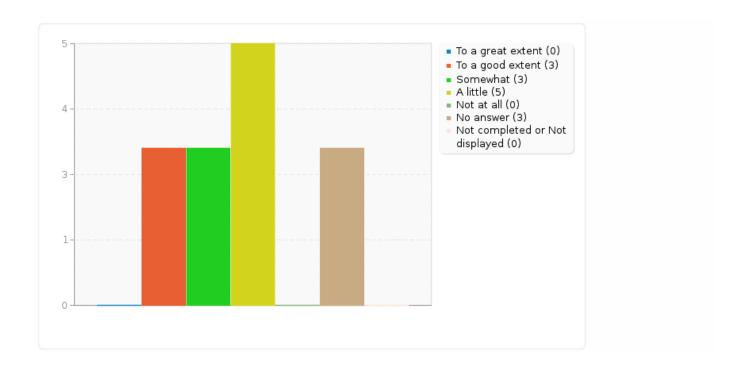
Rate the curriculum and syllabi of the programme.



To what extent does the programme contribute to the enhancement of your knowledge and skills?

Answer	Count	Percentage
To a great extent (A1)	0	0.00%
To a good extent (A2)	3	21.43%
Somewhat (A3)	3	21.43%
A little (A4)	5	35.71%
Not at all (A5)	0	0.00%
No answer	3	21.43%
Not completed or Not displayed	0	0.00%

To what extent does the programme contribute to the enhancement of your knowledge and skills?



To what extent is the programme beneficial in your preparation for higher studies?

Answer	Count	Percentage
To a great extent (A1)	0	0.00%
To a good extent (A2)	3	21.43%
Somewhat (A3)	3	21.43%
A little (A4)	3	21.43%
Not at all (A5)	2	14.29%
No answer	3	21.43%
Not completed or Not displayed	0	0.00%

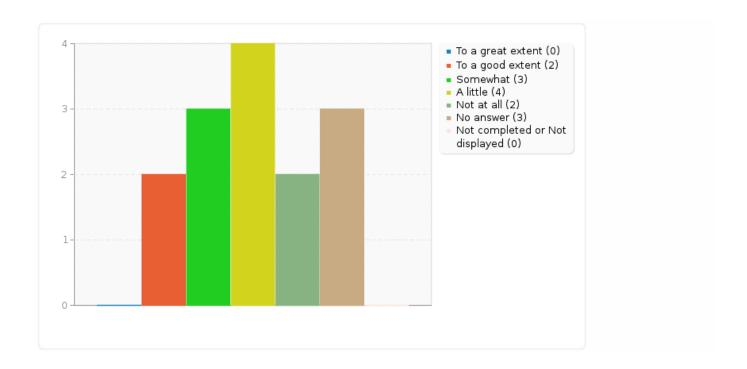
To what extent is the programme beneficial in your preparation for higher studies?



To what extent does the programme contribute to the developement of your employability skills?

Answer	Count	Percentage
To a great extent (A1)	0	0.00%
To a good extent (A2)	2	14.29%
Somewhat (A3)	3	21.43%
A little (A4)	4	28.57%
Not at all (A5)	2	14.29%
No answer	3	21.43%
Not completed or Not displayed	0	0.00%

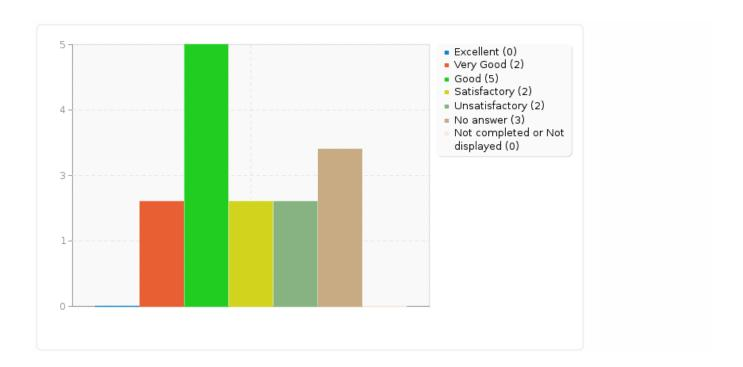
To what extent does the programme contribute to the developement of your employability skills?



Rate the applicability and practical value of the programme.

Answer	Count	Percentage
Excellent (A1)	0	0.00%
Very Good (A2)	2	14.29%
Good (A3)	5	35.71%
Satisfactory (A4)	2	14.29%
Unsatisfactory (A5)	2	14.29%
No answer	3	21.43%
Not completed or Not displayed	0	0.00%

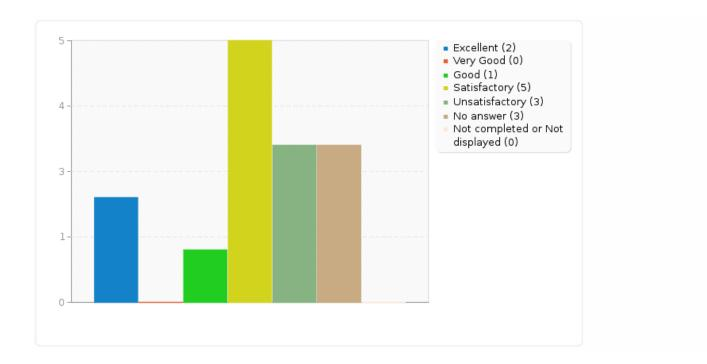
Rate the applicability and practical value of the programme.



#### Rate the teacher-student relationship of the department.

Answer	Count	Percentage
Excellent (A1)	2	14.29%
Very Good (A2)	0	0.00%
Good (A3)	1	7.14%
Satisfactory (A4)	5	35.71%
Unsatisfactory (A5)	3	21.43%
No answer	3	21.43%
Not completed or Not displayed	0	0.00%

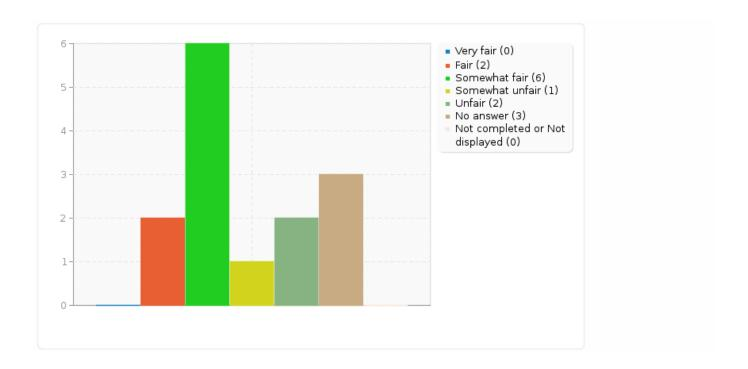
Rate the teacher-student relationship of the department.



## Rate the internal evaluation process of the programme.

Answer	Count	Percentage
Very fair (A1)	0	0.00%
Fair (A2)	2	14.29%
Somewhat fair (A3)	6	42.86%
Somewhat unfair (A4)	1	7.14%
Unfair (A5)	2	14.29%
No answer	3	21.43%
Not completed or Not displayed	0	0.00%

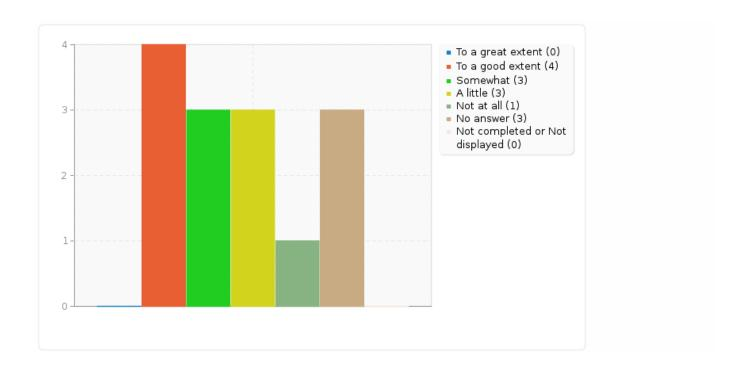
Rate the internal evaluation process of the programme.



To what extent does the department help you in meeting your academic needs?

Answer	Count	Percentage
To a great extent (A1)	0	0.00%
To a good extent (A2)	4	28.57%
Somewhat (A3)	3	21.43%
A little (A4)	3	21.43%
Not at all (A5)	1	7.14%
No answer	3	21.43%
Not completed or Not displayed	0	0.00%

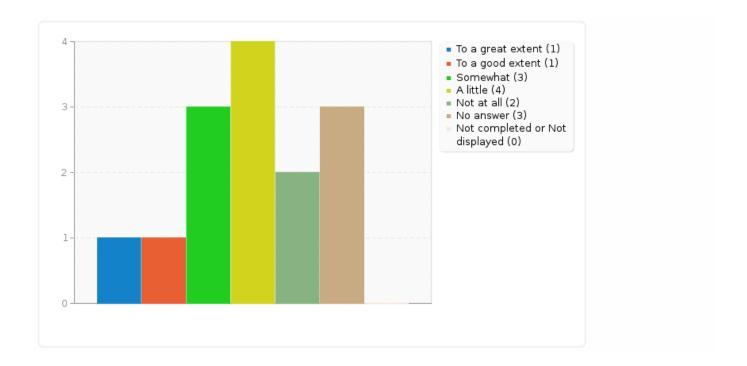
To what extent does the department help you in meeting your academic needs?



To what extent does the department encourge the participation of students in co-curricular and extracurricular activities?

Answer	Count	Percentage
To a great extent (A1)	1	7.14%
To a good extent (A2)	1	7.14%
Somewhat (A3)	3	21.43%
A little (A4)	4	28.57%
Not at all (A5)	2	14.29%
No answer	3	21.43%
Not completed or Not displayed	0	0.00%

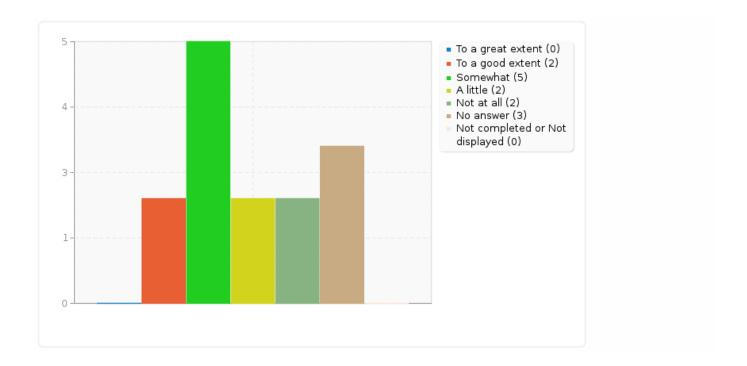
To what extent does the department encourge the participation of students in co-curricular and extracurricular activities?



Does the department initiate innovative practices in the transaction of the curriculum?

Answer	Count	Percentage
To a great extent (A1)	0	0.00%
To a good extent (A2)	2	14.29%
Somewhat (A3)	5	35.71%
A little (A4)	2	14.29%
Not at all (A5)	2	14.29%
No answer	3	21.43%
Not completed or Not displayed	0	0.00%

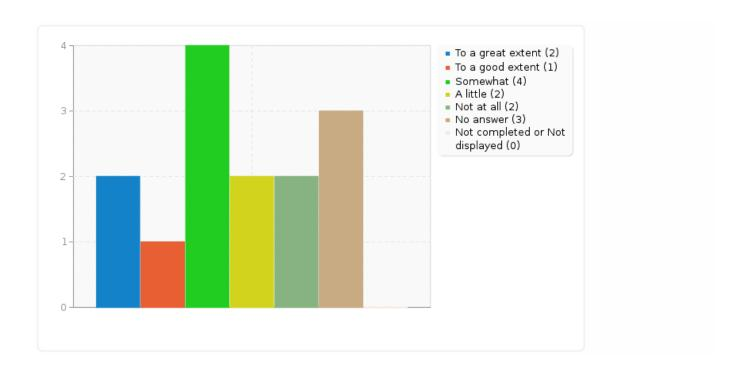
Does the department initiate innovative practices in the transaction of the curriculum?



To what extent would you like to keep in touch with the department in future?

Answer	Count	Percentage
To a great extent (A1)	2	14.29%
To a good extent (A1)	1	7.14%
Somewhat (A3)	4	28.57%
A little (A4)	2	14.29%
Not at all (A5)	2	14.29%
No answer	3	21.43%
Not completed or Not displayed	0	0.00%

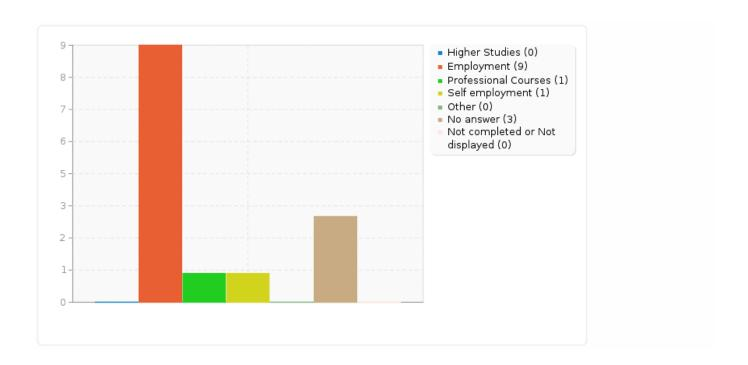
To what extent would you like to keep in touch with the department in future?



### What do you plan to do after the completion of the programme?

Answer	Count	Percentage
Higher Studies (A1)	0	0.00%
Employment (A2)	9	64.29%
Professional Courses (A4)	1	7.14%
Self employment (A3)	1	7.14%
Other (A5)	0	0.00%
No answer	3	21.43%
Not completed or Not displayed	0	0.00%

#### What do you plan to do after the completion of the programme?



# **CONCLUSION**

Through the online feedback system, the IQAC has provided the students a platform to voice their opinions about the college, departments and faculty members in a free and fair manner.

#### It was found that

- > Students are of the opinion that the academic atmosphere and general and classroom facilities of the college are very good.
- > The students are looking forward to an improvement in the sports facilities of the college
- > Students also want more placement opportunities from the college
- The redress mechanism of the college is rated to be very good
- > The social atmosphere and student teacher relationship is good, as per the opinion of the students
- > Students are looking forward to more programmes that can contribute to personal growth and attainment of life skills
- > Students very much appreciate the scholarships and stipends provided to them through the college.
- > Students have expressed that the working of college office may be improved
- ➤ Most of the PG students are looking forward to employment after completion of the course, however, most of the UG students are planning for higher studies
- > Students are of the opinion that teachers may make more effective use of technology in teaching
- Many students are of the opinion that teachers should hand out notes and other study materials
- ➤ In general, teachers are highly rated by students regarding their knowledge, teaching skills, punctuality etc.
- > The internal evaluation is rated as fair and impartial

As can be inferred from the responses given in graphical format, the students have positively rated the college and have a high opinion of the departments and facultymembers. However the students have mentioned areas where improvement is required. Their opinion should be taken into account in planning the academic and other development activities of the college in the coming academic year,

Kattappana

27-3-2018

Sd/-

**IQAC** Coordinator